



Ministry of Housing and Urban Affairs Government of India



# SWACHH SURVEKSHAN

#Mera Shahar, Meri Pehchan 2024

# **REDUCE REUSE RECYCLE**

Toolkit

## 9<sup>th</sup> edition of world's largest urban cleanliness survey

75

अमत महात्सव



<sup>1</sup> edition of world's largest urban cleanliness survey					
	Year	Theme N	o. of cities		
	2024	Reduce Reuse Recycle	4800+		
	2023	Waste to Wealth	4500+		
	2022	People first	4354		
	2021	Integrated approach	4320		
	2020	Institutionalizing Swachhata	4242		
	2019	Sustaining Swachhata	4237		
	2018	Measuring outcomes	4203		
	2017	Measuring output	434		
	2016	Measuring physical progress	73		





Annual urban sanitation survey conducted by MoHUA through a 3<sup>rd</sup> Party Assessment Agency



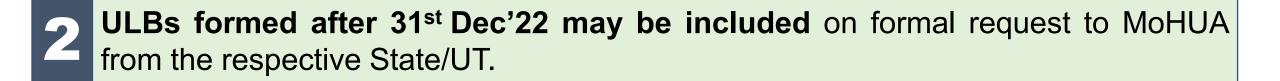
Emerged as the largest urban sanitation survey in the world



## **Key points to note for SS 2024**



ULBs formed on or before 31<sup>st</sup> Dec'22 will be assessed in SS 2024.





**Always maintain complete and accurate data** on Swachhatam Portal, as it will be used for conducting field assessment (discrepancies will attract –ve marking).



Always maintain updated contact details of the respective ULB representatives, on the Swachhatam Portal.







# Methodology



## **Evaluation parameters**



### **SS-2024 Total Marks 9,500**



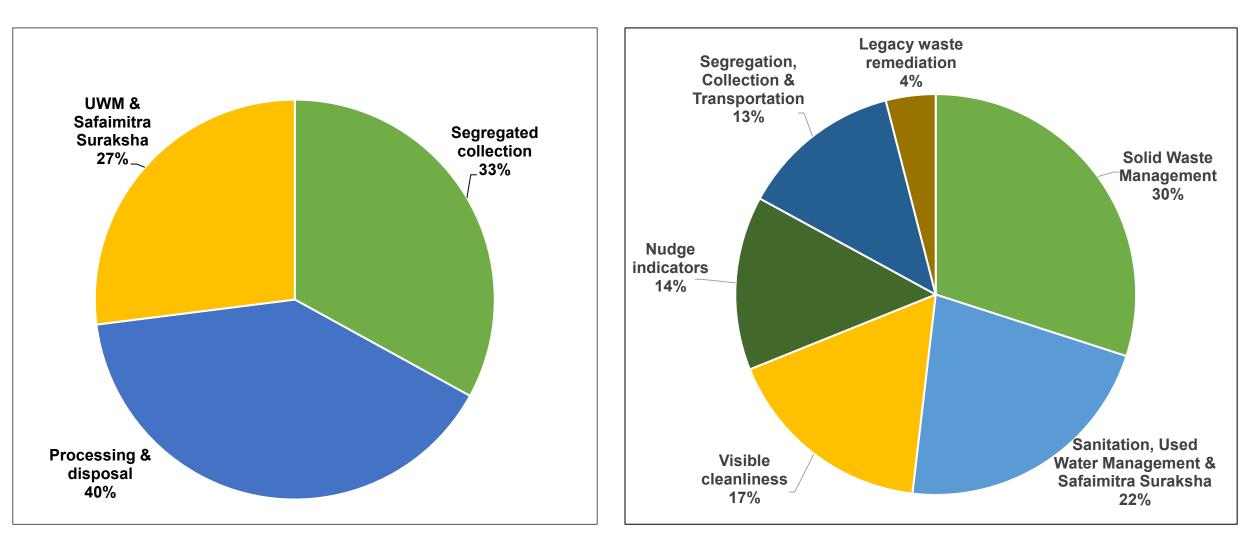


## **Service Level Progress parameters**



### SS 2023 (Total – 4830 marks)

### SS 2024 (Total – 5705 marks)





2

## **Key features and inclusions**



## **1 Regrouping of indicators** for clarity on weightages and focus areas

## **Continued emphasis** on the following:

- Source segregation
- Waste collection
- Waste Processing
- Reuse of recycled/treated waste
- Legacy waste remediation
- Safaimitra Suraksha
- Citizens' feedback



4

# **Key features and inclusions**



- **3 Mission Life indicators** related to Swachhata have been incorporated:
  - Practice segregation of dry and wet waste at homes
  - Do not discard waste in water bodies and in public spaces
  - Donate old clothes and books
  - Single Use Plastic Clean-up drives in cities and water bodies

## Sanitation & Waste management in schools have been incorporated:

- Cleanliness in schools
- Availability of separate functional & clean toilets in schools for boys & girls
- Safe disposal of wet, dry and liquid waste generated by schools



## **Key features and inclusions**



**5** 'Cleanliness in areas of tourist interest' in cities has been added.

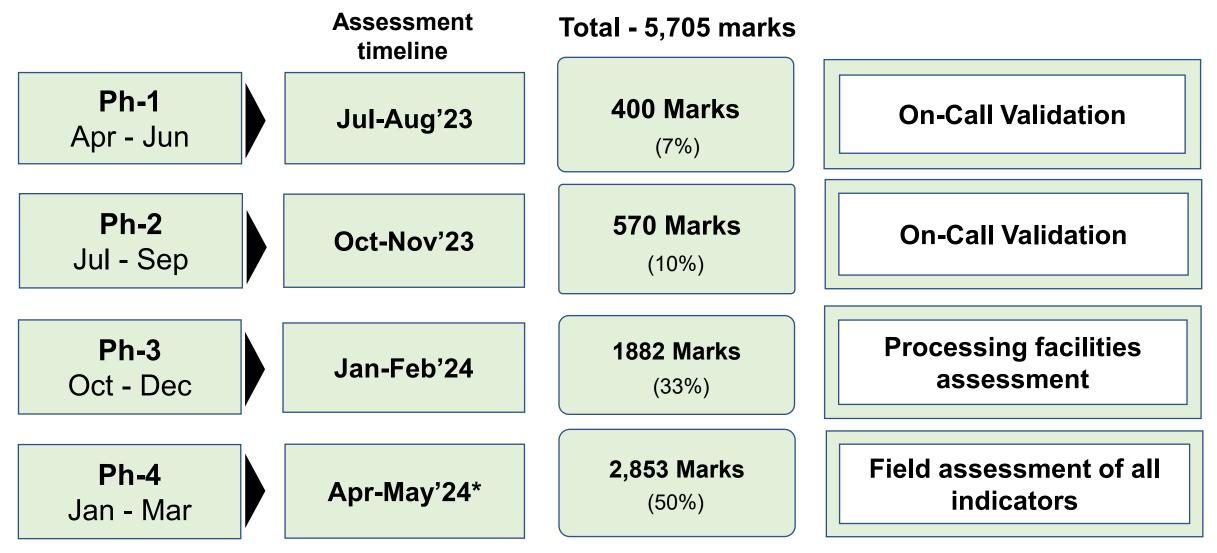
**6 'SBM-U & NULM convergence'** indicator added for SHG participation.

**7 'Yellow spots'** added as a new indicator to control 'open urination' in the cities.



## SS 2024 - Assessment to be done in 4 phases





\*After the General elections

Note: Ph-1 & 2 will be assessed on the basis of Service Level Progress indicators designed for SS-2023



## **Evaluation parameters**



### **SS-2024 Total Marks 9,500**





# Visible cleanliness (970 marks, 17%)



1	Visible cleanliness	Marks (970)
1.1	Sweeping in residential & commercial areas	60
1.2	Clean back lanes	60
1.3	No large storage bins (>100 litre size), no waste burning	20
1.4	No Garbage Vulnerable Points (GVP)	20
1.5	No 'Red spots' (spitting) in commercial & residential areas	60
1.6	No 'Yellow spots' (open urination) in commercial & residential areas	60
1.7	Cleanliness of storm water drains & nallahs	50
1.8	Cleanliness of water bodies	25
1.9	Aesthetics & city beautification	300
1.10	Cleanliness in Slums	100
1.11	Cleanliness of places of tourist interest, monuments and parks	140
1.12	Cleanliness in schools	75

# 1.1 -1.6

### **Cleaning of Public Areas**

Marks 280

This parameter is to examine whether all the commercial areas and transportation hubs in the city are swept at least twice a day including festivals and Sundays (with mandatory night sweeping , <u>elimination of GVPs</u>), daily sweeping in all residential wards, and city is Bin-free city.

	Scheme of Marking	Marks
	<b>1.1 (a). Twice a day sweeping</b> (including night sweeping) <b>in all</b> Public & commercial areas roads and streets, and other relevant areas – <b>cleanliness maintained.</b>	30
	1.1 (b). Once a day sweeping in all residential areas – cleanliness maintained.	30
	<b>1.2. All back lanes of Commercial/Residential areas</b> are clean - no water logging, drainage system not choked, no solid waste floating and walls properly maintained	60
S	<b>1.3. No storage bins (&gt;100 Litre size)</b> in all wards, all empty plots are free from C&D/solid waste dump and the <b>waste is not burnt</b> in any part of the city	20
	1.4. No Garbage Vulnerable Points in ULB's jurisdiction	20
J.	1.5. No 'Red Spots' (Spitting in Commercial/Residential areas) in ULB's Jurisdiction	60
	1.6. No 'Yellow spots' (open urination) in commercial & residential areas	60

## **Key definitions**

- Public & commercial areas includes market areas (Vegetable/Fruit and Meat/Fish Markets including Mandi (APMC) and weekly market), railway stations, bus stations, other transport hubs, schools, colleges, hospitals, offices, religious areas, industrial areas, institutional areas, ULB managed parking areas, City parks & gardens), roads and streets, and other relevant areas.
- ULBs are expected to maintain cleanliness in the back side of the commercial buildings/office complexes, back side of houses, religious places or any building in the city which generally is not covered under daily cleaning and maintenance.
- Mechanized cleaning for 4-lane roads in ULBs with >10L population and water spray/sprinkling in cities <10L Population</li>

## **1.3 Validation methodology**

 Direct Observation and citizen validation in residential and commercial areas will be carried out by the Assessors





#### **Residential Area Clean**





# 100% clean (zero waste spotted)











#### Back lanes of the residential area clean



# Clean (Back lanes of the residential area)



Back lanes not clean





#### Residential Area Bin Free

#### Twin Bin



Twin Bins are acceptable, even encouraged.

#### Not bin free



Secondary Storage bin such as these are discouraged





#### Photograph of clean street

#### Photograph of unclean street









## **Garbage Vulnerable Points (GVP)** are those areas where the garbage gets piled

up because of the constant dumping of garbage by the local residents, travelers,

or passerby.







#### Photograph of GVP near residential area

#### Photograph of GVP near commercial area











**Red Spots** are those areas where walls and roads of residential and commercial areas get stained red due to the constant spitting of Gutka/Paan/Tobacco by the local residents, travelers, or passerbys.



1.7 & 1.8	1 Storm Water Drains/Nallah *			
1.7. Storn	n Water Drains/Nallahs	Marks – 50	1.8. Water Bodies	Marks – 25
<ul> <li>100% Storm water drains/Nallah</li> <li>(Secondary/Tertiary) should have screens/filters at a suitable distance:</li> <li>At points of discharge into other water-bodies</li> <li>For cities with more than 10 Lakh population: Automated/Mechanical screens on Secondary Nallahs for collection and cleaning of waste</li> </ul>		10	No solid waste floating/visible in 100% of area	5
			No open dumpsites present near the water bodies	5
			Sweeping & Cleaning arrangements are in place & No Garbage Vulnerable Points(GVP) present near water bodies	5
No solid v areas	vaste floating/visible in 100% of the	10		
Boundary existing around all Storm water drains/Nallah should be well maintained		10	Adequate twin-litterbins placed in every 50 meters of water bodies & Placement of Anti- littering message every 50 meters	5

5

dra No encroachment around storm water 10 drains/Nallah No sewage/septic tank effluent No sewage/septic tank effluent discharged/disposed 10 discharged/disposed

### **Key definitions/notes**

- Storm water drains/nallahs are designed to drain excess rain and ground water from impervious surfaces such as paved streets, car parks, parking lots, footpaths, sidewalks, and roofs. They vary in design from small residential dry wells to large municipal systems. ULBs are expected to ensure that storm water drains are not choked with solid waste for free flow of the water.
- Water bodies (not limited to ponds, lakes, tanks, rivers etc.) are an integral part of eco-system and need to be protected from waste with scheduled cleaning and maintenance work.
- There should be no encroachment around water bodies and storm water drains/nallahs
- Assessment of litter bin in every 50 meters of water body will be limited to the places where public pathway is there or accessible for the public.
- **<u>1.4 Validation Methodology</u>** Direct observation by the assessor.





# **STORM WATER DRAIN (SWD)**


Storm Water Drains are closed conduits or open channels that receive runoff (rainwater) and convey the run-off (rainwater) to some point.







#### Photograph of SWD with no visible/floating solids



#### Photograph of SWD with visible/floating solids







#### Photograph screens on Storm Water Drains









A nallah is a natural drain that exists due to the topography of the terrain.











#### Photograph of nallah with no visible/floating solids



Boundary wall Nallah Without Solid Waste Floating

#### Photograph of nallah with visible/floating solids



#### Nallah With Solid Waste Floating





#### Photograph screens on Nallahs







# WATER BODIES

#### Water bodies include lakes, ponds, rivers, tanks, etc.







#### Photograph of water body with no visible/floating solids



#### Photograph of water body with visible/floating solids



## 1.9.a. Prioritizing aesthetics in making city swachh & beautiful



**Prioritizing aesthetics in making city Swachh & Beautiful - beautification** of **old city areas, flyovers, public places -**(1) Wall paintings/murals, (2)Covered drainage (tertiary and secondary) system with screens (3)\*GVP to Selfie Point, (4)Street Vendor Zones/ hawkers zones are well maintained - zero litter and well organized (5) No hanging banners (6) Public walls are free from posters/bills (except government notices) (7) Treated used-water used in fountains at major intersections\*\*

\* Any work where waste was used to create Artefacts or any other form of art work
 \*\*at least 5 intersections (roundabouts) in >10 L population cities, at least 4 in 3-10 L
 population cities, at least 3 in 1-3 Lakh population cities, at least 2 in 50 K-1 Lakh
 population cities and at least 1 in upto 50K population cities

#### Methodology

- City need to claim the above progress with location through Swachhatam portal.
- Assessors will visit all of the above-mentioned areas/establishments
- Assessors will not interact with anyone. It will be purely their own assessment of the situation
- Assessors will click the pictures to support their observation/assessment

Scheme of Marking	Max Marks 150
Yes for all 7 above	150
Yes for any 6 above	125
Yes for any 5 above	100
Yes for any 3 above	75
Yes for any 2 above	50
Yes for at least any 1 above	25

**Note: Wall paintings/murals** if not permitted or prohibited, by an official order, in any part or ward of the city, the same should be informed to the Ministry/ assessment agency with ward number(s) so that such ward(s) is/are kept out of the sampling exercise before on-field validation starts in the city.

**Treated used-water used in fountains at major intersections**: If there are no fountains at major intersections of the city, document supporting or an undertaking from the Municipal Commissioner/Executive Officer stating that 'treated wastewater is used to maintain the greenery/park at the intersections' to be uploaded, to claim marks.

## 1.9.b. Prioritizing aesthetics in making city swachh & beautiful





#### Note:

- Roads having divider measuring 3-4 feet only should have greenery in the middle.
- Greenery along the road will also be considered
- \*Decongestion for example movement of traffic controlled or regulated to give pedestrians more open space to walk/move around and hawkers/ vendors's have re-orgnaized their shops to create more open spaces for pedestrians

#### Methodology


- Assessors will visit all of the above-mentioned areas
- Assessors will not interact with anyone. It will be purely their own assessment of the situation
- Assessors will click the pictures to support their observation/assessment

Scheme of Marking	Max Marks 150
All roads and footpaths - without potholes & broken paver blocks	30
All <b>construction areas (buildings) are covered</b> to avoid dispersion of particulate matter	30
All construction/maintenance work in public roads/areas are demarcated and covered to avoid dispersion of particulate matter	30
At least one Commercial area is de-congested	40
<b>100% Green road dividers:</b> Plantation of specific types of species which are helpful in pollution control done in all road dividers of the city	20

	Population				
Assessment Area	< 1 Lakh	1-3 Lakh	3-10 Lakh	>10 Lakh	
Categories : 6	6	6	6	6	
Locations to be covered per zone	1	1	2	2	
Total Zones in the city	2	4	4	5	
Total Locations	12	24	48	60	

## 1.10. Cleanliness in slums

## Social Support Groups/Committees in 100% Slums (Informal Settlements) that is under the



81.	S	cheme of Marking	Max Marks 100
	•	100% slums are covered with door to door (segregated) waste collection	20
	•	O&M of Community Toilet and Zero discharge of wastewater/faecal sludge in open drains	20
	•	100% houses in slums are <b>maintained</b> (exterior)	20
	•	*Social Support Group/Committee in each slum created/registered (minimum 10 members) and empowered to facilitate implementation of Government schemes and monitoring of uninterrupted services provided by the ULB	20
	•	To improve gender equality and inclusiveness, Informal Waste Pickers, <b>Women</b> , <b>Transgenders</b> and <i>Divyang</i> together are given minimum 33% representation in <b>such Social Support Groups</b>	10
-	•	SHGs formed in each slum under 3R initiatives	10

\*Community Based Organizations (CBOs) and self-governing local community bodies (LCBs), which include Resident Welfare Associations (RWAs), Housing Societies, Self-Help Groups (SHGs), Special Interest Groups (SIGs), Common Interest Groups (CIGs), Jan Kalyan Samiti, Non-Government Organizations (NGOs) and Slum Development Associations (SDAs)

#### Methodology

- Assessors will randomly visit slums as per size of the sample
- Assessors may interact with citizens basis the progress claimed.
- Assessors will click the pictures to support their observation/assessment

## 1.11. Cleanliness of places of tourist interest, monuments and parks

Marks 140\_

All places of tourist interest, monuments and parks\* to be cleaned-up. (\*under the jurisdiction of the ULB) Services of NCC cadets/NYKS/NSS/citizens/citizens group etc. may be used for the same

Cities are expected to engage citizens/citizen groups etc. proactively to ensure all places of tourist interest, monuments and parks are clean & well maintained. All awareness campaigns/meetings, cleanliness drives related pictures to be uploaded on Swachh Survekshan-2024 portal and associated social media channel, Swachhatam Portal and Face Book page of the ULB by 31<sup>st</sup> December 2023. (City name and ULB Code mandatory for entries)



Scheme of Marks for Cleanliness	Marks	Scheme of Marks for Maintenance	Marks
100% Monuments/Parks are clean	70	100% Monuments/Parks well maintained	70
75% Monuments/Parks are clean	60	75% Monuments/Parks well maintained	60
50% Monuments/Parks are clean	50	50% Monuments/Parks well maintained	50
25% Monuments/Parks are clean	40	25% Monuments/Parks well maintained	40

ULB's which do not have any tourist places/monuments/parks will need to submit a declaration mentioning the same.

#### Note:

- 1. List of awareness campaign, showing coverage and date of campaign to be uploaded on SBM Portal, Swachhatam Portal and ULB's Facebook page
- 2. This list will also be used for on-field validation **50% Observation** and **50% Citizens**
- 3. Direct observation and random interaction with citizens will be conducted to ascertain the claim.

1.12	Cleanliness in schools	Marks 75
Schem	ne of Marking	Marks
Is the school premises free from littering and visibly clean?		50
Does the school provide SEPARATE bins in each classroom, kitchen area, and at other appropriate toilets locations for collection of DRY waste and WET waste separately?		25

# अमृत महोत्सव 2. Segregation, Collection & Transportation 🧾 (750 marks, 13%)

2	Collection & Transportation				
2.1	Door-to-door collection	300			
2.2	Source segregation	300			
2.3	C&T cost covered by user charges	150			

### %age of wards covered with 100% door-to-door waste collection

Marks 300

(Coverage of wards means every unit of household/gates , commercial establishment and shops in the ward). This parameter examines whether ULB has a system in place for door-to-door collection of waste.

	Scheme of Marking	Marks
	Door-to-door collection in 100% Wards	300
	Door-to-door collection in at least 90% Wards	200
	Door-to-door collection in at least 70% Wards	150
	Door-to-door collection in at least 50% Wards	100
	Door-to-door collection in < 50% Wards	0



2.1





2.2

%age of Wards covered with 100% Segregation of Waste at source

(wet, dry, sanitary & domestic hazardous)

Marks 300

Marks

300

200

150

50

0

(Coverage of wards means every unit of household/gates , commercial establishment and shops in the ward). This parameter examines whether ULB has a system in place for door-to-door collection of waste.

	Scheme of Marking
	Segregated Waste collected in at least 90% Wards
	Segregated Waste collected in at least 80% Wards
	Segregated Waste collected in at least 60% Wards
्राज्य इन्दोर प्रमुख	Segregated Waste collected in at least 40% Wards

Segregated Waste collected in < 40% Wards

### 2.1 and 2.2 Key definitions & notes

- Wet waste to be collected on daily basis.
- ULBs may also opt for collection of dry waste on alternate days/twice or once in a week basis.
- 100% waste generated is to be collected in wards covered under this indicator excluding bulk waste generators and non-bulk waste generators practicing on-site processing.
- Gate: Point from where the waste collector collects waste. For independent houses, the door will be considered as a gate whereas in residential societies, generally there is a single point from where these collectors collect their waste.
- **Sanitary waste :** Menstrual waste and diapers.
- Domestic Hazardous waste: Discarded paint drums, pesticide cans, CFL bulbs, tube lights, expired medicines, broken mercury thermometers, used batteries, used needles and syringes and contaminated gauge, etc., generated at the household level – which can be collected on a weekly basis.
- >1 Lakh population cities advised to collect segregated waste separately from households, mandi, streets/commercial areas/litter bins, hotel/restaurants, parks/horticulture waste and religious places.

### 2.1 & 2.2 Validation methodology

- The data filled in Swachhatam MIS portal will be validated through Citizen Validation conducted in Residential and Commercial Areas in each ward on sampling basis.
- Questions related to Segregated Collection of waste and the frequency of collection by the ULBs will be asked to citizens and validated accordingly.
- On Field assessors will visit households/shops randomly and conduct the independent citizen validation.

2.3

What percentage of the **operational cost (Collection & Transportation)** of Solid Waste Management is covered by **ONLY USER CHARGES** (for SWM related services) **collected directly** or **user charges collected through Property Tax/Water/Electricity Bill** etc. (SWM <u>sub head</u>)?

Salary expenses to Daily wagers, contractual or outsourced staff through service providers( against vacant posts) will be added along with cost

Expenses related to sweeping of public/commercial areas **and** expenses related to processing of waste & disposal are **NOT** covered.

To assess extent of cost recovery in solid waste management services



#### Note:

- City should either maintain a detailed statement or Chartered Accountant's certificate to support their claim.
- In addition to quarterly performance,
   performance can also be assessed for total
   revenue collected till 31<sup>st</sup> December 2022 Vs
   cumulative operational cost incurred till 31<sup>st</sup>
   Dec 2022 best performance will be applied
   when giving marks in the Ph-1 and Ph-2

Scheme of Marking	Marks
At least 60% of the cost	150
At least 50%	120
At least 40%	90
At least 30%	50
<30%	0

Marks

150



### 3. Solid Waste Management (1705 marks, 30%)



3	Solid Waste Management	Marks (1705)
3.1	Wet waste processing capacity of the ULB	155
3.2	Wet waste processing percentage of the ULB	280
3.3	Dry waste processing capacity of the ULB	155
3.4	Dry waste processing percentage of the ULB	280
3.5	Treatment of Sanitary and DHW in the ULB	130
3.6	C&D Waste Management	120
3.7	Is the landfill in ULB a sanitary landfill	150
3.8	Percentage of waste sent to sanitary landfill	160
3.9	Ban on SUP & plastic waste processing	150
3.10	Onsite wet waste processing by Bulk Waste Generators (BWG)	100
3.11	Safe disposal of wet & dry waste in schools	25

### 3.1

## Percentage of Wet waste **processing capacity** of **functional plants** (out of the total wet waste generated\*\*)

Marks

155

The indicator would assess whether a city has adequate facility/infrastructure to process the wet waste collected. City will provide the actual waste collection figure where door to door collection is in place.

Processing capacity of functional plants	Marks
100%	155
At least 80%	125
At least 60%	75
< 60%	0
<b>**</b> Bulk waste generators or non-bulk w managing on-site processing of the wet included (except cities with <1L population)	waste are not

**Geo coordinates** (GIS details) in terms of ULB boundaries, ward number, ward boundaries, landmark etc of all Wet Waste Processing Plants to be mapped and updated on SBM portal as per the prescribed details (to be given by MoHUA) to qualify for marks

### 3.2

### Percentage of wet waste being processed out of total wet waste generated and finished products (output) further sold.

Marks

280

(220+60)

(ULBs are encouraged to engage Women/SHGs/Transgenders in waste processing facilities)

This indicator assesses the extent of **decentralized and centralized** processing of wet waste collected. The amount of wet waste being sent to the landfill should be minimized. *Records are maintained for quantity of wet waste received, processed, disposed at landfill and revenue generated by sale of finished products (from wet waste). Finished products consumed/absorbed by the ULB will be considered as revenue generated besides actual sale of the finished products. The revenue (self-consumption) will be calculated on the basis of commercial rate that ULB charges for supplying/selling compost/methane.* 

	Processing of Wet Waste		
	Scheme of Marking	Marks	
	100%	220	
	At least 90%	160	
	At least 70%	120	
	At least 50%	75	
	< 50%	0	
an initiative by	Monthly Sale of finished products		
anjab university	Scheme of Marking	Marks	
tudents	>75% finished product(s) sold/Consumed	60	
LE PART	>50% finished product(s) sold/consumed	30	
Vaste to worth: Leftovers from mess			

### 3.1 & 3.2 Validation Methodology

- Direct Observation
- To ascertain the progress, the assessor will interact with the officials in the plant. The assessor will check the electricity bill and monitor other activities in the plant to ascertain the functionality of the plant.
- He will also check the output/sent to dumpsite (including process rejects) on the basis of the input received (10% variation acceptable)
- On the basis of observation and verification of log book and electricity bills Senior assessors at the back end will arrive at the efficiency level of the plant(s) and indicator wise marks will be given. The agency may further seek clarification from the ULB by asking documents maintained by the ULB.
- In case of sale of finished products /used by the horticulture or other departments, sale receipts required free distribution is not encouraged (e.g. farmers/citizens)





### WASTE TO COMPOSTING PLANTS

Composting is a process of controlled decomposition of the organic waste, typically in aerobic conditions, resulting in the production of stable humus-like product, i.e., compost

**Composting Technologies:** 

- windrow composting
- aerated static pile composting
- in-vessel composting
- decentralised composting (bin and box composting)
- vermicomposting.





#### Windrow Composting



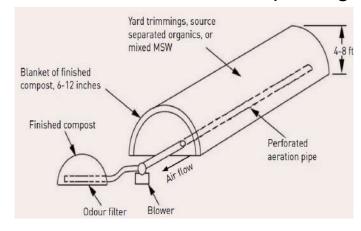
#### **Box Composting**





### **Pit Composting**

#### Aerated Stack Pile Composting



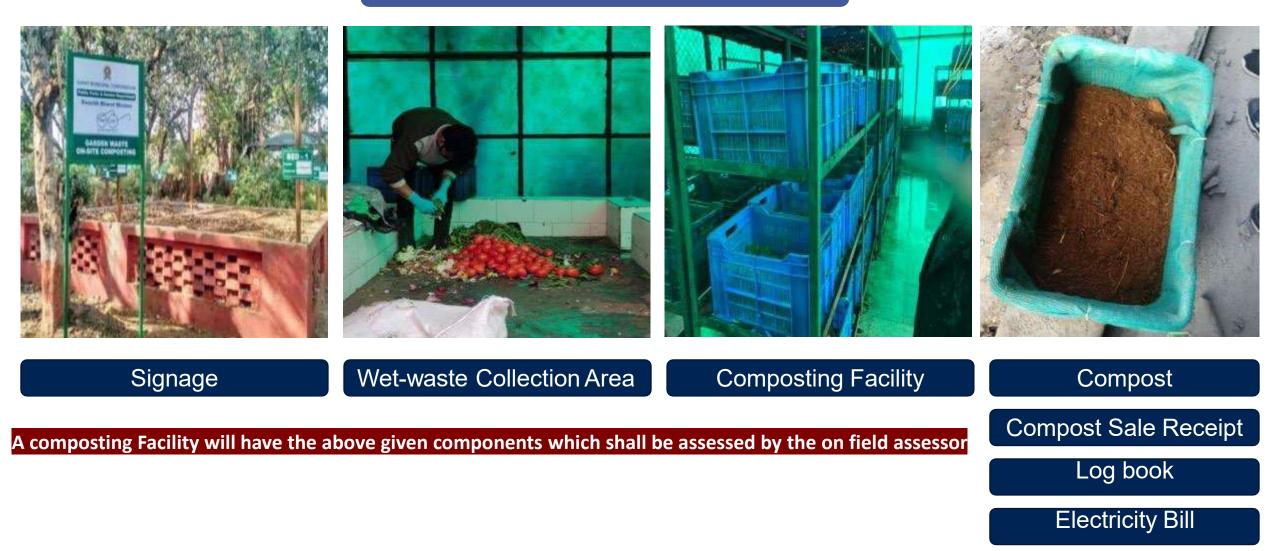
#### Vermi Composting







### **Composting Facility**







### Photograph of Composting facility



### Photograph of crate composting facility







### **Composting Facilities**









## **BIO-METHANATION PLANTS**

Bio-methanation is the anaerobic (in the absence of free oxygen) fermentation of biodegradable matter in an enclosed space under controlled conditions of temperature, moisture, pH, etc.







### **Biogas Plants**















Whether **capacity** of **dry waste processing facility**/facilities in the city is matching with the total **dry waste generated in the city**?

Marks

155

The indicator would assess whether a city has adequate facility/infrastructure to process the total dry waste generated.

Processing capacity of functional plants	Marks
100%	155
At least 80%	125
At least 60%	75
< 60%	0

**Geo coordinates** (GIS details) in terms of ULB boundaries, ward number, ward boundaries, landmark etc of all Dry Waste Processing Plants to be mapped and updated on SBM portal as per the prescribed details (to be given by MoHUA) to qualify for marks

### 3.4

#### Linearity to Circularity

Dry waste being processed out of total dry waste generated (excluding sanitary and domestic hazardous waste) through MRF, RDF or Waste To Energy plants etc. (ULBs are encouraged to engage Informal Waste Pickers/Women/SHGs/Transgenders in MRF Centres)

This indicator assesses the extent of decentralized and centralized management of dry waste generated. Is the dry waste of the city being recycled or reused? Dry waste sold to cement plants, used for road construction and other use of non-recyclable dry waste should be explained. **ULBs need to ensure that in MRFs** – (a) Dry Waste is further segregated (b) Recyclables are sold to recyclers or scrap dealers, and (c) Records are maintained for quantity of waste received, segregated, recycled/ processed, sold, disposed at landfill and revenue generated by sale of recyclables (dry waste directly collected by scrap dealers or informal workers)



Scheme of Marking	Marks
At least 95%	280
At least 90%	200
At least 70%	150
At least 50%	75
< 50%	0

Marks

280

Note: Recyclables sold to be documented in terms of revenue generated and details of buyers for validation. **Non-recyclables** sent to the **cement factory** will also be considered under processing. Informal Waste Pickers, if available should be given

first right to collect & sell recyclables - Receipts can be documented.

3.5

Percentage of total sanitary and domestic hazardous waste (\*menstrual waste and baby/adult diapers and others\*\*) generated is treated, either by ULB or through third party managing bio-medical waste. Hazardous waste from Hospitals, Nursing homes/clinics/Labs etc. not considered.

Cluster infrastructure within 50 km shall be considered.

Scheme of Marking	Marks
At least 90%	130
At least 75%	100
At least 50%	60
At least 25%	40
< 25%	0

Marks

130

\*to be processed through incineration process

**\*\***Discarded paint drums, pesticide cans, CFL bulbs, tube lights, expired medicines, broken mercury thermometers, used batteries, used needles and syringes and contaminated gauge, etc., generated at the household level – **to be given to authorized recyclers**  Whether **capacity** of **dry waste processing facility**/facilities in the city is matching with the total **dry** waste generated in the city?

**Dry waste** being **processed** out of total dry waste generated (excluding sanitary and domestic hazardous waste) through MRF, RDF or Waste To Energy plants etc.

Percentage of total sanitary and domestic hazardous waste (menstrual waste and baby/adult diapers and others\*) generated is treated, either by ULB or through third party managing bio-medical waste. Hazardous waste from Hospitals, Nursing homes/clinics/Labs etc. not considered.

Methodology	1.	The assessor will visit all plant(s)/processing facilities updated in the MIS.	
for Validation	2.	To ascertain the progress, the assessor will also interact with the officials in the plant	
	3.	The assessor will ask for the electricity bill and see other activities in the plant to verify the	
		functionality of the facility. The assessor will also see if any hazardous waste is dumped/stored within the facility – should be treated separately.	
100% Direct Observation	4.	On the basis of observation and verification of log book and electricity bills Senior assessors at the back end will arrive at the efficiency level of the plant(s) and indicator wise marks will be given.	
			/

### 3.3, 3.4, 3.5 Validation Methodology

- Direct Observation
- To ascertain the progress, the assessor will interact with the officials in the plant. The assessor will check the electricity bill and monitor other activities in the plant to ascertain the functionality of the plant.
- He will also check the output/sent to dumpsite (including process rejects) on the basis of the input received (10% variation acceptable)
- On the basis of observation and verification of log book and electricity bills Senior assessors at the back end will arrive at the efficiency level of the plant(s) and indicator wise marks will be given. The agency may further seek clarification from the ULB by asking documents maintained by the ULB.
- In case of sale of finished products /used by the horticulture or other departments, sale receipts required free distribution is not encouraged (e.g. farmers/citizens)





## MATERIAL RECOVERY FACILITY (MRF)

A facility where non-combustible solid waste can be temporarily stored by the urban local body or any person authorized by the urban local body to facilitate segregation, sorting and recovery of various components of waste by informal sector of waste pickers or any other work force engaged for the purpose before the waste is delivered or taken up for its processing or disposal.







Ipsos

### Material Recovery Facility (MRF)









**105 –**© lp





### RDF(REFUSED DERIVED FUEL) PLANTS

Segregated combustible fraction of solid waste other than chlorinated plastics in the form of pellets or fluff produced by drying, shredding, dehydrating and compacting combustible components of solid waste that can be used as fuel.







### RDF

















## **SLRM CENTRES**

### Solid Liquid Resource Management (SLRM) centres



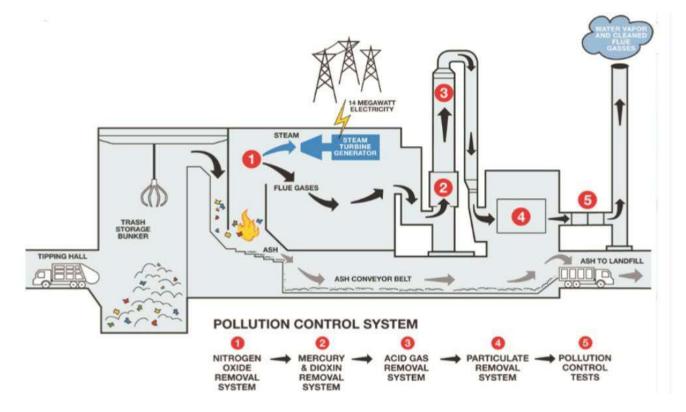






## WASTE TO ENERGY(WtE) PLANTS

Waste To Energy (WtE) refers to the process of generating energy in the form of heat or electricity from municipal solid waste.













### WtE Plants







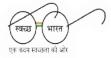
## **SANITARY & DOMESTIC HAZARDOUS WASTE** (DHW) PLANTS

- Sanitary Waste:
  - Wastes comprising of used diapers, sanitary towels or napkins, tampons, condoms, incontinence sheets and any other similar waste.
- Domestic Hazardous Waste (DHW):
  - Domestic hazardous waste comprises of any solid waste or a combination of solid wastes that requires special handling and disposal as it harmful to human health and environment.

E.g. Discarded paint drums, pesticide cans, CFL bulbs, tube lights, expired medicines, broken mercury thermometers, used batteries, used needles and syringes and contaminated gauge.







### Domestic Hazardous Waste (DHW)









3.6	C&D waste management (MoHUA Non-NCAP ULBs)	Marks 120
Scheme of Marking	g	Total Marks 120
<b>Availability of Mobile collection unit for citizens.</b> (on call basis C&D waste collection facility)		30
<b>Designated collection points duly geo-tagged</b> within reasonable distance for C&D waste generator to bring and deposit		30
<b>Notification of charges</b> (including in-built charges at the time of permission for construction) for Collection & Transportation and Processing & Disposal of C&D Waste notified and enforced		30
Campaign conducted to promote C&D waste collection from household or site for processing.		30

### C&D waste management (MoHUA NCAP ULBs)

Scheme of Marking	Total Marks 60
Mobile collection unit for citizens. (on call basis C&D waste collection facility - weekly schedule) available along with designated collection points duly geo-tagged within reasonable distance for C&D waste generator to bring and deposit	
<b>Notification of charges</b> (including in-built charges at the time of permission for construction) for Collection & Transportation and Processing & Disposal of C&D Waste notified and enforced	
Are the citizens aware that C&D waste can be collected from their household or site for processing.	15
Processing and selling of C&D waste collected from non-bulk and bulk generators (within city or at a cluster level)	Total Marks 60
>50% C&D waste either processed in the facility by making products or raw-material re-used – sold (with sale receipt)	
40% -50% C&D waste either processed in the facility by making products or raw-material re-used – sold (with sale receipt)	
<b>30% -39%</b> C&D waste either processed in the facility by making products or raw-material re-used – <b>sold (with sale receipt)</b>	
20% -29% C&D waste either processed in the facility by making products or raw-material re-used – sold (with sale receipt)	30
10% -19% C&D waste either processed in the facility by making products or raw-material re-used – sold (with sale receipt)	20
<10% C&D waste either processed in the facility by making products or raw-material re-used – sold (with sale receipt)	

### **3.6 Validation Methodology**

- The assessor will visit collections points and all plant(s) and processing facilities updated in the MIS.
- To ascertain the progress, the assessor will also interact with the officials in the plant
- The assessor will ask for the electricity bill and see other activities in the collection centre/ processing
  plant to verify the functionality of the facility.
- Assessor will also observe if C&D waste is kept segregated in 5 categories
- On the basis of observation and verification of log book/electricity bills Senior assessors at the back end will arrive at the efficiency level of the plant(s) and sub-indicator wise marks will be given.







#### **Construction and Demolition Waste:**

Cement and concrete, bricks, cement plaster, steel (from reinforced concrete, door or window frames, roofing support, railings of staircase, etc.), rubble, stone, timber or wood Minor components. pipes (GI, iron, plastic, panels (wooden, laminated), glazed tiles, glass panes, etc.







# C&D WASTE COLLECTION CENTRE









# C&D WASTE PROCESSING PLANT









#### C&D Waste Plant











WHY

### Is the landfill in the city a **sanitary landfill**? (ULBs with >1 Lakh population)

Marks 150

This parameter assesses whether the landfill site of the ULB is scientific/ planned in nature or in accordance with SWM 2016 rules. Inerts can be used in low lying areas, road construction etc.

	Scheme of Marking	Marks
	Sanitary landfill available and being used / Zero landfill	150
A CONTRACT OF A	Landfill is required but not available/functional	0

**Geo coordinates** (GIS details) in terms of ULB boundaries, ward number, ward boundaries, landmark etc of all Sanitary Landfills to be mapped and updated on SBM portal as per the prescribed details (to be given by MoHUA) to qualify for marks.



WHY

### Is the landfill in the city a **sanitary landfill**? (ULBs with <1 Lakh population)

Marks 150

This parameter assesses whether the landfill site of the ULB is scientific/ planned in nature or in accordance with SWM 2016 rules. Inerts can be used in low lying areas, road construction etc.

The second second of the second	Scheme of Marking	Marks
and the second s	Sanitary landfill available and being used / Zero landfill	150
	OR	
The manual of L	Action Plan submitted on Swachhatam portal and approved by MoHUA for Sanitary Landfill	75
Silveren and and a second s	Tender published	75

**Geo coordinates** (GIS details) in terms of ULB boundaries, ward number, ward boundaries, landmark etc of all Sanitary Landfills to be mapped and updated on SBM portal as per the prescribed details (to be given by MoHUA) to qualify for marks.

Methodology for Validation	The assessor will visit the landfill site(s) to check if the landfill is a sanitary landfill
100% Direct Observation	



### DIFFERENCE BETWEEN DUMPSITE AND LANDFILL

Feature	Dumpsite	Sanitary Landfill (also known as Landfill)
Leachate collection	Not done	Done in a collection well
Methane production	Not tapped	Collected
Geo-textile layer	Absent	Present

# Percent (%) of total waste generated (process rejects/unprocessed) going to the sanitary landfill

Marks 160 (150+10)

10

Marks

City has to make sure that all waste generated should be processed. Only process rejects should go to the sanitary landfill. Unprocessed waste should only be sent to the sanitary landfill if city doesn't have processing capacity matching the total wet/dry waste collected.



Scheme of Marking	Marks
Not more than 10%	150
Not more than 15%	100
Not more than 25%	50
Not more than 45%	25
> 45%	0

**Geo coordinates** (GIS details) in terms of ULB boundaries, ward number, ward boundaries, landmark etc of all Sanitary Landfills to be mapped and updated on SBM portal as per the prescribed details (to be given by MoHUA) to qualify for marks



# Percent (%) of total waste generated (process rejects/unprocessed) going to the sanitary landfill

Methodology for Validation	<ol> <li>The assessor will visit the sanitary landfill site(s) as updated in the MIS.</li> <li>To ascertain the progress, the assessor will also interact with the officials on the site</li> </ol>
	3. ULB will have log-book/register capturing at least last 3 month's record ready and available for the agency to check the daily entry of the trucks (with waste load) entered inside the site
	4. He will report the progress verified basis documents provided by the ULB to the agency.
100% Direct Observation	<ol> <li>The senior assessor will also derive the total waste generated Vs processed in the city and try to reconcile the waste sent daily to the landfill</li> </ol>





# SANITARY LANDFILL

The **final and safe disposal of residual solid waste and inert wastes on land** in a facility designed with protective measures against pollution of ground water, surface water and fugitive air dust, wind-blown litter, bad odour, fire hazard, animal menace, bird menace, pests or rodents, greenhouse gas emissions, persistent organic pollutants slope instability and erosion.







### LEACHATE COLLECTION SYSTEM









### Sanitary Landfill



### **Ban on Single Use Plastic**



Scheme of Marking	Marks
Ban notified	30
Ban notification enforced and fine collected	40
At least 1 processing facility set up for Plastic Waste processing (MRF, SLRM etc.)	80

### **Key definitions/notes**

- Single-use plastics, or daily disposable plastics, are used only once before they are thrown away or recycled. These items include plastic bags, straws, coffee stirrers, plates, cups, glasses, spoons, Styrofoam used for hoardings etc.
- This indicator would assess the extent of enforcement for discouraging one time use 'Plastic' in the city.
- Considering the environmental degradation caused by one-time use plastics, cities should work towards discouraging its citizens from using single-use plastics.

### **1.5 Validation Methodology**

 Assessors will visit residential and commercial areas and carry out random citizen validation and direct observation Any plastic bags, straws, coffee stirrers, plates, cups, glasses, spoons, Styrofoam (Single Use Plastics or Daily disposable Plastics) being used in Residential or Commercial Areas.

#### Assessor will observe whether Single Use Plastics or Daily disposable Plastics are being used or not





#### **REUSABLE ALTERNATIVES**

**Bulk Waste Generators** (i) doing **onsite processing** of wet waste generated, including kitchen and garden waste or organic waste or getting wet waste collected and processed by private parties authorized by ULB. (ii) Handing over **segregated dry waste to authorized waste pickers** or waste collectors.

Marks 100

- A BWG will be considered as one that generates more than 100 kg of total waste per day (or as defined by ULB/state) for more than 15 days a month
- Community Hall/Function Hall/Marriage Hall/Public gathering waste generators shall be considered as BWG if the holding capacity is more than 200 pax



#### Note:

- ULBs in <1 lakh population cities are allowed to process the waste of Bulk Waste Generators provided all Bulk Waste Generators are identified and commercial rates are charged
- If city's population is >1 Lakh, ask BWGs for on-site processing or outsource processing to private operators

Geo coordinates (GIS details) in terms of ULB boundaries,	, ward number, ward boundaries, landmark etc of all Bulk Waste
Generators to be mapped and updated on SBM portal as per	the prescribed details (to be given by MoHUA) to qualify for marks

Scheme of Marking	Marks
100%	100
At least 80%	80
At least 60%	60
<60%	0

**Bulk Waste Generators** (i) doing **onsite processing** of wet waste generated, including kitchen and garden waste or organic waste or getting wet waste collected and processed by private parties authorized by ULB. (ii) Handing over **segregated dry waste to authorized waste pickers** or waste collectors.

Methodology for Validation	<ol> <li>On-field assessor will randomly visit the housing societies/RWAs/vendors in wards claimed under on-site processing of wet waste – sample size will follow as per the population.</li> <li>Question will be asked and personally observed if on-site processing being practiced</li> </ol>	f
100% Direct Observation	<ol> <li>On the basis of on-field verification, Independent Validation Matrix (IVM) will be applied and final marks given). Final marks = Marks claimed – marks adjusted as per IVM</li> </ol>	





# BULK WASTE GENERATOR (BWG) PROCESSING ON-SITE

As per Solid Waste Management Rules 2016, "Bulk Waste Generator" means and includes buildings occupied by the Central Government Departments or Undertakings, State Government Departments or Undertakings, Local Bodies, Public Sector Undertakings or Private Companies, Hospitals, Nursing Homes, Schools, Colleges, Universities, other Educational Institutions, Hostels, Hotels, Commercial Establishments, Markets, Places of Worship, Stadia and Sports Complexes etc having an average waste generation rate exceeding 100 kg per day (of all waste streams put together).

Organic waste composter







### Bulk waste generator are those where, Gathering >= 200 Pax, Waste generation >= 100 kg/day for more than 15 days a month



Hospital, railway station, Airport, Sport complex, Club, shopping mall, etc.





#### Pit composting

#### Drum composting

#### **Onsite Bio-methanation**









#### Khamba composting



#### Drum composting



#### **Onsite Bio-methanation**



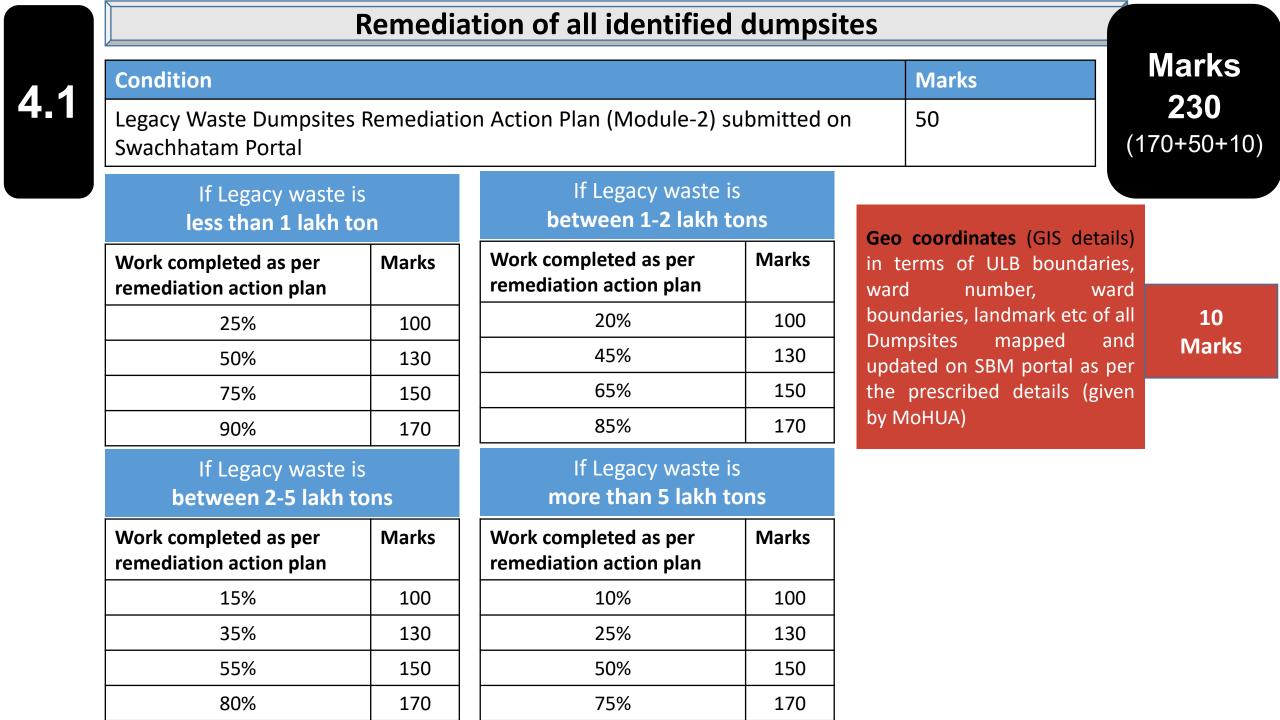
3.11	Safe disposal of wet & dry waste in schools	Marks 25
Schen	ne of Marking	Marks
Does the school segregate wet waste (bio-degradable waste) and dry waste (non- biodegradable waste) BEFORE FINAL COLLECTION BY MUNICIPALITY?		10
Does t	he school compost its own biodegradable waste (wet waste)?	15



### 4. Legacy waste remediation (230 marks, 4%)



4	Legacy waste remediation	Marks (230)
4.1	Remediation of all identified dumpsites	230



Remediation of all identified dumpsites no legacy waste (dumpsite)/Zero landfill city (Assessment benchmark: Progress made on the last progress claimed to be assessed – land recovered after January 2023. Marks will not be given on the same progress.....and already claimed in SS-2023)

Methodology for Validation

100% Direct Observation

The assessor will visit the legacy dumpsite(s) in the city and check whether remediation work has completed as per the claim made by the city in the MIS. The reference point during the validation will the progress made from the progress claimed in SS-2023.

Total quantity of existing legacy waste in tonnes	
Land occupied by the dumpsite, Acres	
Proposed method for remediation*	
Action plan for recoverable material	
Indicative Uses/ Utilization of Segregated Material	
Land to be recovered, Acres (extent of land from which waste is completely removed)	
End uses of remediated dumpsite area	
Estimated Cost for Remediation	
Most likely date for complete remediation (not beyond $31.3.2023$ for ULBs < 10 lakhs and $31.3.2024$ for ULBs > 10 lakhs)	

Module 2: Legacy Waste Dumpsites Remediation Action Plan

\* to be compliant with extant NGT and Court orders

M2.2 State/UT-Consolidated Financial Action Plan for Dumpsite Remediation: Financials in Rs. Crore

	FY 2021-22	FY 2022-23	TOTAL		
			(equal to SBM 2.O allocation for dumpsite remediation for the State / UT)		
Action Plan					
Amount					
No. of ULBs					
covered*			All ULBs in the State/ UT		
Action Plan appr all ULBs >10 lal		ined by <u>31.3.20</u>	1000000000000000000000000000000000000		
* Detailed ULB-wise, dumpsite-wise Action Plan statement is to be furnished					

M2.3 State/UT - Consolidated Dumpsite Remediation Implementation Action Plan

Remediation	Before SBM 2.O	By 31.7.2022	By 31.3 2023	By 31.3.2024	TOTAL
No.ofULBscompleting remediation					All ULBs in the State/ UT to complete remedi- ation by 31.3.2024

Legacy Waste Dumpsites Remediation Action Plan (Module-2) to be submitted & approved by State Mission Director.

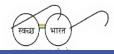




# DUMPSITE REMEDIATION







#### Remediation of Dumpsite

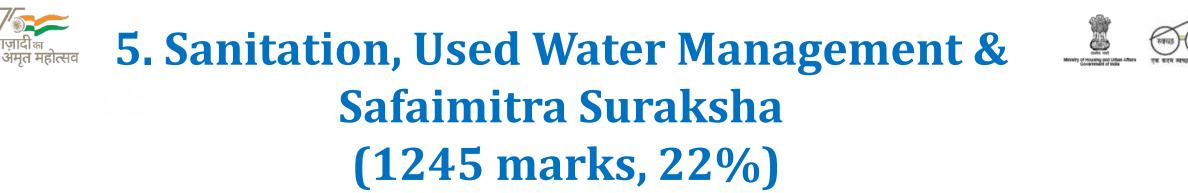


#### **Remediated site**









5	Sanitation	Marks (1245)
5.1	Connection to sewerage, septic tank, twin pit, etc.	50
5.2	Cleanliness of CT, PT, Urinals & feedback	100
5.3	Availability of separate functional & clean toilets in schools for boys & girls	50
5.4	FSTP/STP capacity	100
5.5	Faecal sludge & sewage treatment	170
5.6	Safe disposal of liquid waste in schools	25
5.7	Safaimitra Suraksha - Adequate machines & equipment	220
5.8	Safaimitra Suraksha - Adequate workforce	100
5.9	Safaimitra Suraksha - Notifications & complaint resolution	180
5.10	Safaimitra Suraksha - 24X7 helpline & awareness campaigns	80
5.11	Safaimitra Suraksha - Capacity building, safety & welfare	170

What percentage of Households, Commercial Institutions, Establishments and Public area CTs/PTs are connected to a closed system such as sewerage, septic tank + soak pit, twin-pit system etc. (no open system/connection/flow/discharge)

Marks 50

This indicator will ascertain whether the city has adequate coverage of sewerage network or septic tanks



5.1

Scheme of Marking	Marks
>95 % households/commercial establishment /CT&PT are connected to sewerage system or have septic tanks + Soak Pit	50
80-94% households/commercial establishment / CT & PT with Sewerage/Septic tank + Soak Pit	45
60-79% households/commercial establishment / CT & PT with Sewerage/Septic tank + Soak Pit	35
< 40-60% households/commercial establishment / CT & PT with Sewerage/Septic tank + Soak Pit	25
< 40% households/commercial establishment / CT & PT with Sewerage/Septic tank + Soak Pit	10
Note: City to also confirm if areas where households are not conne	ected to a

closed system having sewerage system in place

What percentage of Households, Commercial Institutions, Establishments and Public area CTs/PTs are connected to a closed system such as sewerage, septic tank + soak pit, twin-pit system etc. (no open system/connection/flow/discharge)

Methodology	
•••	1. The on-field assessor will randomly visit the different parts of the city, as per coverage claimed, to
for Validation	
	check if there is any open discharge
	2. On the field observation, <b>Independent Validation Matrix (IVM)</b> will be applied and final marks given).
100% Direct	Final marks = Marks claimed – marks adjusted as per IVM
Observation	
Observation	

# Connected with septic tank (with no overflow) or with sewer network - no open drainage/ No Open Discharge



### Safe Disposal

## Are **Public Toilets, Urinals and Community Toilets clean** and **user friendly** - each performance indicator **to be answered with either YES or NO.**

Marks 250 (85+85+60+20)

This indicator would assess the functionality of the CT/PTs/Urinals in the city with number of features in place to ensure that the citizens are comfortable for using the toilet. Yes will get full marks and No will get zero marks provided for each sample.

Public Toilet (PT)	Community Toilet (CT)	Urinal			
Scheme of Marking	Marks	Scheme of Marking	Marks	Scheme of Marking5	Marks
Separate section for Men & Women	10	Separate section for Men & Women	10	Dry and clean	10
Dry and clean	10	Dry and clean	10	Running water for flushing	10
Running water – Tap & Flush working	10	Running water – Tap & Flush working	10	Well lit – natural light and if covered –	5
Well lit – electric/natural light	5	Well lit – electric/natural light	5	electric light	
Functional bolting on all doors	5	Functional bolting on all doors	5	Institutional arrangements in place for maintenance/cleaning	5
*Caretaker is present for maintenance	5	Institutional arrangements in place for maintenance/cleaning	5	User friendly for differently able people	30
Open between 6am – 10pm	5		5		
User friendly for differently able people	30	24 Hours Open	-	sisti a	5
Sanitary napkin dispensing system in place	5	User friendly for differently able people Sanitary napkin dispensing system in place	30 5		J)
*to motivate women to join the workforce and provide them with a secure livelihood opportunity,		CTs & PTs prominently displaying SBM messages around usage of Public-Community Toilets, with Swachh Survekshan-2024 logo	5 Marks	Feedback Mechanism in place in all Public, Community Toilets, Urinals & linked with SBM Portal	10 Marks
		<b>Can coordinates</b> (CIS datails) in terms of LUP boundaries word number word			

provide them with a secure livelihood opportunity, O&M by women SHG members and appointment of women/ third-gender caretakers for PTs is strongly encouraged (during day-shift only)

Geo coordinates (GIS details) in terms of ULB boundaries, ward number, ward boundaries, landmark etc of all CTs, PTs & Urinals mapped and updated on SBM portal as per the prescribed details (given by MoHUA)

# Are **Public Toilets, Urinals and Community Toilets clean** and **user friendly** - each performance indicator **to be answered with either YES or NO.**

Methodology for Validation To be validated in Ph-3 also

100% Direct Observation

- 1. On the basis of the claim, the assessor will visit the selected CT/PT/Urinals as per sample to validate the claim made. He will also randomly talk to the citizens and ascertain whether citizens are satisfied with functionality of the Community/Public Toilets and Urinals
- 2. The assessor will only ask this question to citizens using Community/Public Toilets and Urinals
  - 3. During on field validation, this question will be asked only to citizens seen using Community/Public toilets and urinals.
  - 4. On the basis of observation and interaction with citizens/plant official, **Independent Validation Matrix** (IVM) will be applied and final marks given). Final marks = Marks claimed marks adjusted as per IVM







- Public toilets (PT) is a facility provided for the floating population / general public in places such as markets, train stations or other public areas.
- Public Toilets have an official time which may vary city to city.(6 A.M. 10 P.M.)











# **COMMUNITY TOILETS (CT)**

Community toilets (CT) facility is a **shared facility** provided for a **defined group of residents** or an **entire settlement / community**.

It is normally located in or near the community area and used by almost community members.







# URINALS

A urinal is a sanitary plumbing fixture for urination only.







#### Separate section for men & women




#### NO separate section for men & women








#### No bolting arrangement



#### Urinal not clean



#### Toilet floor is not clean
























#### Photograph of community toilet

#### Photograph of SBM Message



Assessor will visit Public and Community toilets of the ULB to assess the presence of SBM Messaging and Feedback Mechanism present in the ULB






#### Photograph of Public toilet



#### Photograph of SBM Message & toilet timing



5.3	Availability of separate functional & clean toilets in schools for boys & girls	Marks 50
Schem	e of Marking	Marks
Does th	e school have separate toilets for boys and girls in working condition?	10
Are the	toilets functional and clean	20
	ne toilets in the school have roof and proper ventilation for natural light and air and ecure door with latch	10
	e school have separate dustbins with lid and with specific colours for disposal of ual waste?	10

Marks Whether **capacity\*** of FSTP and STP in the city is matching with the total faecal sludge and 100 sewage which is **collected/generated** in the city? (90+10)

\* Capacity under cluster approach will be considered provided the distance upto 50 km from the city boundary

5.4

This indicator would assess whether the infrastructure to treat entire faecal sludge and sewage generated in the city is available or on cluster basis (upto 50 km)

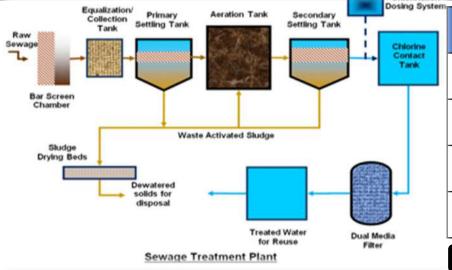
Scheme of Marking	Marks
At least 70% capacity matching with total faecal sludge and sewage generated	90
At least 50%	80
At least 25%	60
<25%	0
<b>Geo coordinates</b> (GIS details) in terms of ULB boundaries, ward number, ward boundaries, landmark etc of all Wastewater treatment Plants (FSTP/STP) mapped and updated on SBM portal as per the prescribed details (given by MoHUA)	10 Marks

# 5.5

Linearity to Circularity What percentage of faecal sludge collected or sewage generated from Households/Commercial

Establishments/ CTs/PTs is **treated** at FSTP/STP - Scientific processing of faecal **sludge and sewage** - Whether **treated used-water** from **STP reused/recycled** and **revenue generated** ?

This indicator will ascertain whether majority of the faecal sludge and sewage in the city is being processed scientifically and not being discharged in the open – and whether city reuse/recycle the treated wastewater from STP/FSTP. Treated wastewater utilization and consequent revenue saved by using the treated used-water will be considered as revenue generated besides actual sale of the treated used-water. The revenue will be calculated on the basis of commercial rate that ULB charges for supplying/selling water.



Chlorination		
Chlorine	Scheme of Marking - Treatment	Marks
Contact Tank	At least 70% Faecal sludge/Sewage treated	115
	At least 50%	80
	At least 25%	40
	<25%	0
f		
-	Whether treated waste water is <b>reused/recycled?</b> (to reduce the burden on fresh water	er)
12 a	Whether treated waste water is <b>reused/recycled?</b> (to reduce the burden on fresh water <b>Scheme of Marking</b>	er) Marks
	Scheme of Marking	Marks
	Scheme of Marking >20% treated used-water is reused/recycled	Marks 55

Marks

170

(115+55)





# & 5.5

Whether **capacity\*** of FSTP /STP in city is matching with total faecal sludge and sewage which is **collected**?

\* Capacity under cluster approach will be considered provided the distance upto 50 km from the city boundary

What percentage of faecal sludge **collected** from Households/Commercial Establishments/ CTs/PTs is **treated** at FSTP/STP - Scientific processing of faecal **sludge and sewage** - Whether **treated usedwater** from **STP/FSTP reused/recycled**?

#### As per Generation:

Designed Input Capacity of STP (In MLD) + Designed Input Capacity of FSTP (in KLD to be converted in MLD) Estimated Quantity of sewage generated in Million litres per day (MLD) (can be taken as 80 % of water supplied) + Estimated quantity of septage to be de-sludged from these septic tanks (Faecal Sludge Generation)

#### As per Collection:

Quantity of sewage collected through sewers in MLD + Quantity of sewage received from drains in MLD+ quantity of sewage collected through sewers in MLD + Actual Quantity of septage desludged from septic tank with or without soakpits (Quantity available from record book / database) by (i) ULB (ii) Private Desludging Operators Registered with ULB (monthly)

Designed Input Capacity of STP (In MLD) + Designed Input Capacity of FSTP (in KLD to be converted in MLD)

100% Direct	1.	On the basis of the list of the processing facilities/plants (STP/FSTP) updated by the ULB in the MIS, the assessor will visit all plants
Observation	2.	To ascertain the progress, the assessor will also interact with the officials in the plant
	3.	The assessor will ask for the log-book capturing at least last 3 month's record and electricity bill to verify the
Methodology		functionality of the facility
for Validation	4.	The assessor will also check if the treated usedwater is being re-used as claimed.
	5.	On the basis of observation and verification of log book/electricity bills Senior assessors at the back-end will arrive
		at the efficiency level of the plant(s) and indicator wise marks will be given.

Water reuse generally refers to the process of using treated wastewater (reclaimed water) for beneficial purposes such as agricultural and landscape irrigation, industrial processes, non-potable urban applications (such as toilet flushing, street washing, and fire protection), groundwater recharge, recreation, and direct or undirected water supply





# SEWAGE TREATMENT PLANT (STP) / FAECAL SLUDGE TREATMENT PLANT (FSTP)

Blackwater: Wastewater generated from toilets.

Grey water: Wastewater generated from bathing, kitchen and all other household activities except toilets.

**Sewage**: Combined grey and black water generated from household.

**Faecal Sludge :** The accumulated semi-solid or solid portion that settled at the bottom of the septic tank which comprises 20% - 50% of the total septic tank volume is termed as faecal sludge.



# SEWAGE TREATMENT PLANT (STP)













# **TREATMENT TECHNOLOGIES USED**

a) Waste Stabilisation Ponds (WSP)

- b) Activated Sludge Process (ASP)
- c) Extended Aeration Process (EAP)
- d) Sequencing Batch Reactor (SBR)

e) Moving Bed Biological Reactor (MBBR)

- f) Fluidized Aerated Bed (FAB)
- g) Membrane Bioreactors (MBR)
- h) Up flow anaerobic sludge blanket (UASB)

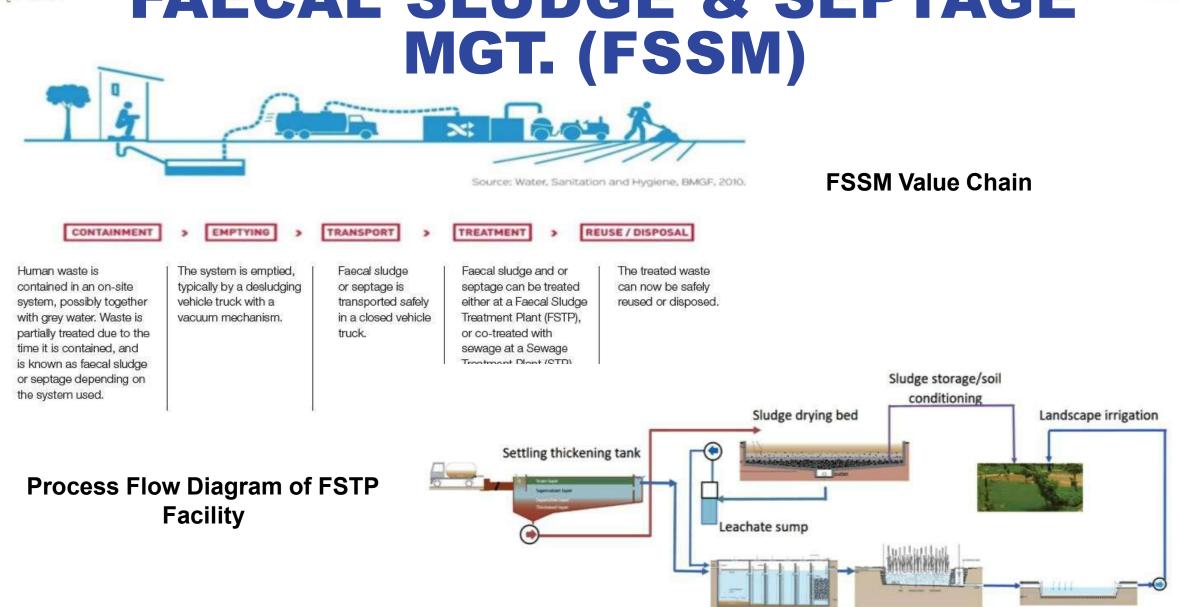
i) Phyto rid/Reedbed/Wetland Processes/DEWATS





# **FAECAL SLUDGE & SEPTAGE** MGT. (FSSM)





Anaerobic baffled reactor



Constructed wetland





## Sewage Treatment Plant (STP)



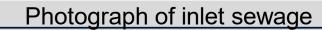








#### Photograph of Signage of STP plant










### Photograph of STP plant



### Photograph of STP plant







#### Photograph of grit or sludge from STP

#### Photograph of outlet treated wastewater







#### Photograph of Test Report maintained at the plant

								HIPN		lepoit of S xiule-II	ep 2011								
	-		her all	RAW SEV	AGE			1	Alein	HIQUEU/	FINA	L TREAT	ED SX	WAGE					1
DATE	pH	000	800	TSS	TKN.	NH-N	TP	FC	рН	COD	800	TSS	bo	TKN	NH, N	TP	FC	Re	marks
A CONTRACTOR		.bpm	pant		ppm	297	ppm.	-	No.	(and the	SIST	ppm.	द्रारामा		nga	som	1	1/10	ANE ALE
l-Yep-19	7-07	368	120	336	and in Children	des la	al diamage	and the second	7-71	ويستبد والمشيون	9	tranis/retring	42	-	Put Manager	and the Section			
2-Sed 10	2-84	384		400	36	18	4.7	lhor	770	48	-A	a a	4.3	W.F	1.2	1-9	80		
3/Sap-10	13.05	BHILING BURGER		348	20	.L.a	-	- Stere	7.68	42	g	3	4-0	3.1	110	- in the		1	-
and the second second	7.01		120		1000				1-14	46	7	0	4.4	1	1				
	7.06	349		355		12e - 11			3.76	40	8	0017	4.5	-					
Sep-10	17:04	380	125	315					2.21	42	2017	8	41	1					
7 Sep 19	9:03		los	292					3.33	36	9		4.3						
8-5ep-19	A.08	185	100	306	-	1111.			3 30		T 38	9	4.4	1					
#5ep.19	7.02	306	100		30	16	38	900	7-39	40	A	9	4-2	40	1.1	12	29		
103ep 15	308	274	195	197	1.00	1		19	7.72	40	B	7	4.2				12		
1. 始於1月	7:04	328	110	309	84				14.42	42	-	9	44				1	The	
254mp-19	7.05	120	105	276			1		3:32-	48	9	10	1 2 2 4						
1.54p-19	1.00	SE	TAS	206					774	46	2	9	4-3	1					
14-5ep 19	7.01	430	195	349					2.74	44	od 1750(T	8	4.9						
5-5e0-19	7.02	418	140	269	-			117	036	40	8	776	MAG						
6-sep 19	7:06	3-14	135	380	35	22	4.5	1600	17.75	00000	4	8	43	-	1223	-			
1.0000.190	17:04	1 2	1112.0	121.3					7.73	48	9	010	4-4			2		-	
1.500-19	3.01	434	175	400.		-			PHE B	46	10	8	9.1	-	-	-		_	
-5-p-19	102	396	140	200		-	i.	-	TA LUNDER	48	89	- National State	42			-			
Sep 19	a-04	415	150	2.38					「二日	46	20	0	P.M.	-		-	-		
Sep-19	101	10x	142	288	-	-	-	-	7.64	UY	500	8	44	-	-	-	-		TIT I
	9.63	0.0	D	306	51	211	111	5120	1-10	Ha	10	0	14.5	-	-	-	-	1 1	- ···
	201	382	125	200	20	14	M.B	XID96	992	50	10	11	0.0	1		1	1		
Sep. 19 1. Sep. 19	7.63	21 b	10	302			-	1	1716-	2.9	1	-14	1		-	-			-7-1
Can the im	RHOU DE	21000	ILS ILS	2804						1	100	1.	-	1		1	1		
Sap in in	89	BC	190	291								1	T	1	1				
·····································	214	000	120	20		-			-				1	1		1	-		

#### Photograph of Test certificate issued from CPCB/SPCB

	-	M. I Plot No. 1	Regional Laborat P. Pollution Contr Scherne No. 78, Part & Aran 0711 4061255 : E mail	rol Board	uitee.com			
			TEST CERT	in the second second			-	T
Sample	From:	245 MLD Indore	LIQUID SAMPLE AN	ALYSIS REPORT	_			長
	Description: Collection :	Untreated domestic y 03/10/2018	and the second division for plants to be a second		Test Rep		1558 A 1060 A & B	11
	Receipt : of Analysis :	03/10/2018 03/10/18-08/10/18	Type of Sample : Gra Sample collected & Analysed by :	Shri A. Kotiya Shri S.K. Gupta, I	, 561	Sample v	Charles Star	
S. No.	Parameter		Unit	Result		M	lethod	
01	Appearance			Blackish Tu	rbid		-	
02	Odour			Unplease	int		=	
03	pH*		pH Unit	7.67		APHA,	4500-H" B	
04	Total Solids	•	mg/L	1134		APHA,	2540 B	4
05	Total Dissolu	ved Solids*	mg / L	1057		APHA.	2540 C	16
06	Suspended S	iolids*	mg/L	77		APHA,	2540 D	
07	Chloride*		ME / L	250.7	0	APHA	4500-CL 8	1
08	8.0.D. (3 day	ys, 27 °C) *	mg / L	40		15 302	15,1993	
09	C.O.D. *		mg / L	107.8	30	APHA	A, 5220 B	ii)
10	Specific Con	ductivity*	µmho/cm	1620	.0	APH	A 2510 B	
	and the second se	The second se	And a design of the local data of the data of the local data of th					

OYE : \* - These parameters are covered under the scope of NABL

The report shall not be reproduced except in full, without permission of Regional Lab, M.P. Pollution Control Board, Indore No statutory liability accepted for sample not collected by MPPCS.

The result relate only to the sample tested.

Ð Đ

Sample will be destroyed after 10 days from the date of issue of test report unless otherwise specified.

Chief Chemist & Lab Head Regional Lab, Indore

(Dr. D. K. Wagein) Authorities Signatory (NARC) M.P. Sillistron Contrasting





#### Photograph of logbook maintained at the plant

			Flow record	In a Clet Maya	
80.760	Date	ILAM.	SEWAGE		
No. 194		F3.0	WEM"	TREATED 34	
		Stream -	Strmam-Id	Stream it	Stroams-W
1	1-001-18	465806	465496	47626	47626
2	2-001-3.8	46#55	46855	47817	47817
- 8	3 (0:1-1.8)	40495	40.15/5	39225	19225
	-A-Cict-1#	33854	23454	81703	31/03
	5-CC8-18	33577	\$\$577	#5255	25355
	G-Oct-1R	3#530	38538	DARRO	38880
- *	2-Dct-18	32925	37475	319073	37901
	B-DOS-1R	36560	86568	34764	34704
-	9-061-18	34520	345.70	36367	36367
-10	10-Oct-38	23638	23638	24224	24228
11	11-Oct-18	30654	30654	29837	29637
12	12-041-18	26499	26499	28450	28410
13	13-041-18	23590	23590	22964	22964
541	14-Dct-18	27047	27047	25802	25802
15	15-001-18	25718	25718	21:690	26590
16	15-Oct-18	24817	24812	24892	24892
27.	17-Oct-18	24068	24068	23897	23897
	18-Oct-18	23560	23560	22397	22597
2.6	19-Oct-18	23640	23640	24435	20435
2.9	20-Oct-18	22969	22060	27966	22966
20	21-0xt-10	23641	23641	71718	23738
23		19056	19066	12683	18583
72	22-Oct-18		24093	21945	22945
23	23-Oct-18	24093	22364	23920	29526
24	24-Oct-18	22364		19819	19819
2917	25-Oct-18	23250	23250		22481
26	26-Oct-18	20754	20754	22481	21548
22	27-Oct-18	20150	20150	21548	
2.8	28-Oct-18	20268	20268	19648	19648
29	19-Oct-18	11214	11214	12770	4167
30		5952	5962	4167	20870
35	(J) Opt 18	19148	19148	1	

#### Photograph of electricity bill of STP plant

B	-		-	instruction of						in the second			
				Billo	of Su	pply fo	or E	lect	ricity	Due	Date(44 2-06-20	(18):	
		A MPADINY				ned Load		00 (KW		CAN		1 1 5 0 1	30599
241	ACLAR.	N.K. MONOR	even c	19 135 17 XH EN UTTAM DELHI T10059	M D I Power F	t Demand	3	55 (KW	) 	Suppl	y Type	te: 25-0 : 1PS : LT	6-2011 K
feet No	40071111				Pole No Meter R	eading Sta	2.83	ALC: PRODUCT	751	Bill No Bill Bi		: 100; : Actu	21404120 Jal
inguersei M	han Garde IJO20038 N-18	AIAS		-	Tariff Ce	o. Itegory	:1	4 Iomestic	( Reside				
	05-2018						entre	e No.(	बाहक रोगा में	ন্দু কা গৰা) 39	99 97 (	07	
Motor No. (Rice ni)	Unit	Date of	Mob	er Fleading at (195)	(Current) Reading (Reading)	Date of		tenthed	Readin (8Rin)			Days (IC)	Unit (gitc)
24443282									and the second s				
24443252	KWH		and designed	2018	23138.00		03-201		21656:0		2	67	
Fixed Consur rrge="A" Measur 2 Dari	KW Is (गिल क Charges ( upbon 3 unod Cor	22 । विवरण) वर्तमान अव Inordy Vinits unordy	ि क States (etc	2018	3.58	2-05-2018 )	03-201	8 Thill, Av	Charge Digits	0 1.00 1.00 or 1.00 brites cellal 1.00 brites (0.00 brites (0.00 brite	Willia 400 UN 400 Design Charge Design Charge Design Charge Toto Dercourgelled	Western Street	3.58
Illing Detail Front Period C Fixed rgn="A t gine) 10.75 Anfr(4) en Fixed	KW Is (Ne a Dharges ( uptort ng Cs e an) in alu 37 37 72	22 1 (date) arthin 3a rangy Units 1 (date) 1 (dat	05-2 fat as status (status (status) 09 63 57	2018 T gjog) (27-0 me Energy Cha sector Inga pa (mR) 1154.00 1735.35 4789.70	3.58 12018 to 2. 12018 to 2.	2-05-2018 )	O3-201	8 Thill Say of Day (TOD y dry 3 (1954 Y DO Sa Rabate Ar	Charge Diges	1.00 bettere (J.P.) bettere (J.P.) bettere (J.P.) bettere (J.P.) bettere (J.P.) bettere bettere (J.P.) bettere	Willia (al an all Desire Corp. Energy Corp. Energy Corp. (Sec. 200) (Sec. 200	a Q th an Banhaga m Paca annua i Tar a annua i Tar a annua i Tar a sainni Tar a sainni Right enj	3.58 Total Amo 0= A+8+C+1 F+0+H f (§5: cf)
Illing Detail rrent Period C Pixed rge= 4 Consue Mone Dun true as true as t	KW Is (Ne a Dharges ( uptort ng Cs e an) in alu 37 37 72	22 1 (date) arthin 3a rangy Units 1 (date) 1 (dat	05-2 ftl an Statue (sta Units) Racia Racia 09 63	2018 T gost) (27.9 Tai Energy Dia Amount = (mt) 1154.00 1755.35	3.58 2018 to 2. 10 State 2. 10 State 1 2018 to 2. 10 State 1 10 St	265-2018 ) Proc Contrast Proc Contrast Proc Contrast PPAC Amount 11 C (65m m) 6,58 9,87	03-201	8 Thill Say of Day (TOD y dry 3 (1954 Y DO Sa Rabate Ar	Charge Dige scharget scharget	1.00 Method contact the Method of the set of the Method of the	Willia (al an all Desire Corp. Energy Corp. Energy Corp. (Sec. 200) (Sec. 200	a Q th an Banhaga m Paca annua i Tar a annua i Tar a annua i Tar a sainni Tar a sainni Right enj	3.58
Ting Detail ment Period C Fixed rges*A T	KW Is (Ne a Dharges ( uptort ng Cs e an) in alu 37 37 72	22 1 (date) arthin 3a rangy Units 1 (date) 1 (dat	-05-2 filt a Status Rate Rate 09 63 67 28	2018 T ygen) (27-0 tes Energy Che asselt thus yn Amount = * (m) 1154-00 1735-35 4789-70 29.10	3.58 2018 to 2: rec 844 and 87 And 87 And 88 And 98 And	26- 26- 26- 26- 26- 26- 26- 26- 26- 26-	03-201	8 Thill Say of Day (TOD y dry 3 (1954 Y DO Sa Rabate Ar	Charge Dige scharget scharget	1.00 being Brite Being Brite Being Brite Compositions - 10 Frank Charge - Hanne - 10 - 1	Willia (al an all Desire Corp. Energy Corp. Energy Corp. (Sec. 200) (Sec. 200	a Q th an Banhaga m Paca annua i Tar a annua i Tar a annua i Tar a sainni Tar a sainni Right enj	3.58
Illing Detail rrent Period C Pixed State of the second	KW Is (Net or Dranges C stanges C st	22 1 (daver) arthur as rengy united 1 (daver) arthur as rengy 1 (daver) 1 (dave	05-2 fill av (statue (statue (statue (statue (statue) (st	2018 1. gost) (27.9 Ins Desry Charge Charge Amsocht = " (mt) 1154.00 1735.35 4789.70 29.10 Fotal (B)= 770	3.58 2018 to 2. ne 8 20 20 20 20 20 20 20 20 20 20 20 20 20	26- 26- 26- 26- 27- 27- 26- 20- 20- 20- 20- 20- 20- 20- 20- 20- 20	O3-201	B minit, Say of Day (FOD and a di Nation Ar- glab say	er result. (Hor ) Charge 0) Spil escart = D: Spil er/2g z0)	1.00 Method contact the Method of the set of the Method of the	Willia (M. San M. Kongo Cango, Kongo Cango, Kongo Cango, Kongo Cango, Congo yan, Ango denin, Ango deni	a Q th an Banhaga m Paca annua i Tar a annua i Tar a annua i Tar a sainni Tar a sainni Right enj	1482.01 3.58 Total Amo PARACK PHONE
Illing Detail rrant Period C Fixed Consum- State of the second consumers of the second construction of the seco	KW Is (Net or Instances) Is (Net or Instances) Is and Is Is and Is Is and Is Is and Is Is a second Is	22 1 (darce) arthur as 1 maned / minor 2 (da 4 2 more 1 maned / 1 minor 2 (da 4 2 more 2 mo	105-2 fil a States (eits Bate 28 09 63 57 28	2018 1 gost) (27.9 Int Desry Charge	3.58 2018 to 2. rec 844 and 87 Jack and 87 Jack and 98 Jack and	26- 26- 26- 26- 27- 27- 26- 20- 20- 20- 20- 20- 20- 20- 20- 20- 20	03-201	S minist, SAL of Day (100) de 3 hours (100) Relate Ar frob ade Total (D) Total (D)	Charge Charge Market Market Market Market Charges Market Charges Market Charges	1.00 Define denial file Define denial file of Deny Charge - Paul Charge - Reg of State of Deny - 2 of Den	Willia (M. San M. Kongo Cango, Kongo Cango, Kongo Cango, Kongo Cango, Congo yan, Ango denin, Ango deni	e g tha Branas a Branas a Bran	3.58 Total Amo P=A+B+C+V P+0+V P+
Illing Detail rrent Period C Pixed Gran A Consul Minou Dur Truer as 0.75 Min(4) or Fixed profile	KW Is (Net an Cost Is (Net an Cost Is (Net an Is (Net an Is (Net an Is (Net an Is (Net an Partice to , Partice to ,	22 1 Rayon) arthrrd acc Sergy Units Interd 2 / 2 / 2 4 / 00 4 / 00 5 / 00 4 / 00 4 / 00 5 / 00 6 / 00 7 / Subs (/	05-2 filt av Stahwa Unite Rate 09 63 63 67 28 1 1 1 1 1 1 1 1 1 1 1 1 1 1 1 1 1 1	2018 1 gcst) (27.0 the Energy Che and the generation of the Amount = * (min) 1154.00 1735.35 4789.70 29.10 29.10 Fotal (8)= 770 (Fibert state Late Pay Surcharge	3.58 2018 to 2. rec 844 and 87 Jack and 87 Jack and 98 Jack and	26- 26- 26- 26- 26- 26- 26- 26- 26- 26-	03-201	S minist, SAL of Day (100) de 3 hours (100) Relate Ar frob ade Total (D) Total (D)	i ministra life ) Sharpe charged introduced introd	1.00 Define Amini Lin Define Charge - For o Demo Charge - For Part Charge - Hanne - * * Part Charge - Hanne - * * Part Scharge - Hanne - * * Part Scharge - Scharge - Scharge - * * - * * * * * * * * * * * * * * * * * * *			3.58
Illing Detail rrent Period C Fixed (rgs=-4 Bun Bun (rgs=-4 Bun Bun (rgs=-4 Fixed (rgs	KW Is (Net or Conserved) Is (Net or Issued Ing Cos Issued	22 r Rayon) arthur as prenzy ware of prenzy ware of prenzy ware of prenzy solution 4.00 3 5.00 4 9.00 6 00 7 V Subs V Subs v Autor of the R there is a APR in and the R the solution Apr R the R the solution R the soluti	05-2 fit of Statew (ets Rate 09 63 657 28 1 1 1 1 1 1 1 1 1 1 1 1 1 1 1 1 1 1	2018 1 gcst) (27-0 tes Energy Che asseht flag ge Amount = * (m) 1164 00 1785 35 4788 35 4788 35 29.10 29.10 Fotal (8)= 770 (Putert state Late Page Surcharge (85 st system st 6.27	3.58 2018 to 2. The Schward B" Procession Processi	26- 26- 26- 26- 26- 26- 26- 26- 26- 26-	03-201	S minist, SAL of Day (100) de 3 hours (100) Relate Ar frob ade Total (D) Total (D)	rride (Pro Second Seco	1.00 Decharge () Pice of Orange () Hanse - T Pice () Charge () Hanse - T - T Pice () Charge () Hanse - T - T - T - T - T - T - T - T		annen aver annen aver aver a solver aver a solve	3.58





## Faecal Sludge Treatment Plant (FSTP)







5.6	Safe disposal of liquid waste in schools	Marks 25
Scheme	of Marking	Marks
Does the	e school follow safe mechanism for disposal of toilet waste / faecal sludge and sanitary waste?	25



Mandatory conditions to Claim 750 Marks under Safaimitra Suraksha Indicators (i) RSA and SRU notified and operations and (ii) Valid ODF+ Certificate

5.7	Core	Adequate machines & equipment	<b>220</b> Marks
5.8	Parameters	Adequate workforce	<b>100</b> Marks
5.9	Eco-system Parameters	Notification regarding Standardization of Septic Tank, Hazardous sewer entry ban notified, 14420 complaints resolution	<b>180</b> Marks
5.10	IEC	<ul> <li>24X7 Helpline (to seek information, register complaint and track resolution status)</li> <li>Public Awareness Campaigns</li> </ul>	<b>80</b> Marks
5.11	Capacity Building & Empowerment	<ul> <li>Capacity Building (In-house/private trained desludging operators/staff – following CPHEEO Manual)</li> </ul>	<b>170</b> Marks
		Total Marks	750

# Sanitation Response Unit Emergency Response Sanitation Unit



# **Emergency Response Sanitation Unit/ Sanitation Response Unit (SRU)**



### Why Needed

Government of India is committed to ensure that no person needs to enter any sewer or septic tank, unless absolutely inescapable in interest of greater public hygiene.

□ More than 50% of households in Urban India dependent on **privately owned** septic tanks. (80-100% in smaller towns)

□Local Municipal Authorities do not take responsibility for construction standard/ periodic maintenance/ emergency repairs of these Private structures

□ Private Septic tank owners are left to deal with unorganised private service providers

Exploitation of workers from extreme vulnerable community – Poorly trained and Equipped

**Emergency Response Sanitation Unit/ Sanitation Response Unit (SRU)** 



## Why Needed

The Private owner of a septic tank (if the designated **"employer**" under PEMSR Rules, 2013)- may not be in position to assume responsibilities listed under the Rules-

- With regards to equipping, making safety arrangements and training of sewermen

□ Private Owner can only be expected to make a **reasonable payment of fees**.

There is a **need to combine "Responsibility with Authority**" and enforcement of the Act to stop exploitation of poor.

## **Objective**

Professionally trained, motivated and equipped sewermen and necessary entry equipment needs to be made available at location of a Sewer or Septic Tank emergency within a reasonable timeframe .

## Salient Features

An Organisation headed by a nominated Responsible Sanitation Authority (RSA)

Sanitation Response Units (SRU)/ ERSU Located in HQ towns of Each District

Scaled at 1 SRU per District - Responsible for Sanitation Emergencies in all ULBs and Panchayats within the district.

Additional SRU for need of each Municipal Corp. in District

Generally based on structure of the Fire Services/ Fire Brigade

5 digit toll free helpline RTNSpecial Mobile Response System (SHRAVAN)



# **Organisation of the Sanitation Response Unit**

On lines of Fire Services

Approved by Empowered Group of Ministers

Scaled at One per Distt + one for each MC in Distt

# Composition

S. No.	Officer/ Staff	Mechanism of Appointment	Nature of Appt.
1	Responsible Sanitation Authority (RSA)	Nomination through <b>State Gazette Notification</b> Disst Collector or Equivalent	Additional Role
2	Officer In-charge of ERSU	Through Municipal or Distt <b>Office Order</b> Executive Engineer or Eq AEE or Eq for ULBs < 2 Lakh	Additional Role
4	Duty/ Entry Supervisor	Through Municipal or Distt <b>Office Order</b> Junior Engineer or Sanitary Inspector	Additional Role
5	Administrative Supervisor	Through Municipal or Distt <b>Office Order</b> Junior Engineer or Sanitary Inspector or Eq Ministerial	Full Time
6	Call centre Attendant	Through Municipal or Distt Office Order	Full Time/ Outsourced
7	Sewer Entry Professionals ( <b>Sewer</b> <b>Commandos</b> )	Through Municipal or Distt <b>Office Order</b> 7% of Municipal sewer men/ beldars or sewer men of parastatal/ PHED or Empanelled PSSO workmen	Additional Role






### **5.7 Equipment Requirement - Marks Distribution**

Equipment Requirement	If Meeting	If Meeting above 50%	If < 50% of
	Norm fully	Norm (Pro rata)	Norm
(1)	(2)	(3)	(4)
Core Equipment (110)			
HydroVac (Jetting and Suction	40	Down to 20	NIL
Vehicle for Sewers)			
Machine Hole Dredger	30	Down to 15	NIL
Gully Emptier- (Septic Tank	40	Down to 20	NIL
Desludging Vehicles)			
Other Equipment (50)			
Sewer Inspection Camera *	10	5	NIL
Hydro Jetting Machines *	10	5	NIL
Power Bucket machine*	10	5	NIL
Hydraulic Sewer Root cutters*	10	5	NIL
Power Rodding Apparatus	10	5	NIL











(1)	(2)	(3)	(4)	]
PPE (20)				
Reflecting Jackets	4	2	NIL	]
Safety helmets	4	2	NIL	
Normal face masks	2	1	NIL	
Hand gloves (pair)	2	1	NIL	
Safety Gumboots (pair)	2	1	NIL	
Safety body clothing	6	3	NIL	]
Safety Gear (40)				
Safety Tripod Set	2	1	NIL	
Nylon Rope ladder	2	1	NIL	
Blower with Air Compressor	4	2	NIL	7
Gas Monitor (4 Gases)	6	3	NIL	k
Full body Wader Suit	6	3	NIL	
Gas Mask	6	3	NIL	
Breathing Apparatus	6	3	NIL	
Safety body Harness	2	1	NIL	
Air Line Breathing Apparatus	6	3	NIL	



### **5.8 Workforce Requirement - Marks Distribution**

Workforce Requirement	If meeting Norm fully	If meeting > = 50% Norm (Pro rata)	If meeting < 50% of Norm
Sewermen	40	20	NIL
Sanitary Beldar	40	20	NIL
Trained and Notified Sewer Entry Professionals (SEPs)	20	10	NIL

#### SLP Documents for Indicator 3.5,3.6,3.7 and 3.8

1	Detailed list of equipment sheds in the ULB where Liquid waste Management related vehicles (Core and Special Equipment) Safety Gears etc are kept and maintained. (Name of the Area, Address, Landmark, Name, Number of equipment and Registration number of vehicles kept in the shed)
2	Vide. Notification/GO Number of RSA and SRU
3	Office Order Copy of RSA and SRU establishment
Д	CPHEEO Calculation Sheet

Core Equipments & Special/other Equipments: List of documents to be submitted by the ULB for desktop	Safety Gears: List of documents to be submitted by the ULB for desktop assessment.		
assessment.	Procurement details of all the Safety Gears claimed by the ULB.		
Photographs of distinct vehicle/equipment along with the registration number (wherever applicable) of all			
vehicle/equipment claimed by the ULB.	Procurement details of Safety Gears owned by the ULB.		
Procurement details of vehicle/equipment owned by the ULB.	<ol> <li>Tender document of the procurement.</li> <li>Purchase order/ Tax invoice.</li> </ol>		
1. Tender document of the procurement. 2. Purchase order/ Tax invoice.			
2. Purchase order/ Tax Invoice.	If Outsourced, provide copy of the agreement mentioning the details of the Safety Gears.		
If Outsourced, provide copy of agreement mentioning the details of the vehicle/equipment.			
If the sewage management is carried out by Parastatal Body/ PHED/ State department then provide the documents of procurement details/outsourced details accordingly.	If the sewage management is carried out by Parastatal Body/ PHED/ State department then provide the documents of procurement details/outsourced details accordingly.		
If special equipment shared on the cluster basis, then provide the declaration for that from the Responsible Sanitation Authority mentioning ULB code and ULB name.	If Safety Gears shared on the cluster basis, then provide the declaration for that from the Responsible Sanitation Authority mentioning ULB code and ULB name.		

Documents to be submitted by the ULB for evaluation: 3.6

Notification for Ban on Manual hazardous entry(without safety gear)

Notification for levying User Charges for desludging Services

Notification mandating the compulsory Registration of all Private Sanitation Services Providers whose equipment/ manpower is being projected to meet therequirement under norms.

Notification regarding imposing fines against persons / de-sludging operators dumping untreated faecalsludge in drains and / or open areas

Notification regarding compliance of all Septic Tanks Constructed after 01 January 2021 are as per IS 2470 (Parts 1 & 2)

ULB should submit the detailed statement maintained by it showing the total operational cost incurred and the revenue generated for providing de-sludging services/ Sewerage services.

Please provide sample copies of proof of payment made at the treatment plant after off-loading the waste at the plant for treatment, by the de-sludging operator

Please provide sample challans/fine receipts for dumping faecal sludge in drains/ open areas

Please provide list of septic tanks which are geo-tagged. Also provide screen shots of the tracking and monitoring system in place.

# Documents to be submitted by the ULB for evaluation: 3.7

Photographs of the IEC campaigns conducted around availability of 24X7 Helpline 14420 to help citizens in all queries/complaints around cleaning of septic tanks and sewer lines (machine hole)/ stormwater drains or any otherservices provided by the ULB

Photographs of the IEC campaigns conducted to disseminate the messages around scheduled cleaning (oncein every 3 years) of septic tanks?

Photographs of the IEC campaigns to disseminate the messages around penal actions for non-compliance under 'The Prohibition of Employment as Manual Scavengers and their Rehabilitation Act (PEMSRA) 2013'

Photographs of the IEC campaigns to disseminate the messages around engagement of ONLY licensed operators all wards and 100% De-sludging Vehicles carrying IEC messages.

## Documents to be submitted by the ULB for evaluation 3.8

Photographs of the sanitary workers (involved in liquid waste management) working using the PPE kits provide to them

List of the sanitary workers (involved in liquid waste management) who have been awarded with monthly recognition in the months of November, December and January (Phase 3)

Document specifying the schemes that the sanitary workers have been linked to and the number of the sanitary workers (involved in liquid waste management) enrolled with each scheme.

Photographs of 30% of all Sewermen and Sanitary Beldars (In-house/Private Operator supplied workforce) who have been provided a certified training on safety measures and legal norms, in past 12 Months, related to

1)Occupational Health and Safety

2)Mechanized cleaning of septic tanks, sewer lines, stormwater drains and machine holes

3)Prohibition of Employment as Manual Scavengers and their Rehabilitation Act, 2013.

Document with the list of the Sewer Entry Personnel who have been given the minimum 10% monthly hazardous allowance with salary or risk allowance. The details like Name, Phone Number, and amount provided in the last three months should be provided.

#### Validation Methodology

#### **Direct Observation**





# **EQUIPMENT SHED/VEHICLE DEPOT**

A location where vehicles/equipments used by the ULB for sewer/septic tank cleaning would be available/parked.







Assessor will Visit Equipment sheds of the ULB and assess the availability of following Vehicles, equipment and Safety Gears.





## HydroVac Machine

HydroVac is a combination of **suction** and high-pressure **jetting** machine used for cleaning of sewer lines.









#### Grabber/Desilter (Machine Hole Dredger)

It consists of a **grab bucket** on a **wire rope**, which is lowered into the manhole in an open condition with the help of a crane and pulley. On reaching the bottom of the manhole, the segments are closed, and the accumulated silt is picked up











### Desludging Vehicle

Septic tanks are required to be periodically **desludged (cleaned)** using vacuum loaders with a blow back arrangement **(suction)** to ensure complete evacuation of the faecal matter from the septic tanks.











#### Safety Gears

Safety Gear for entering into manhole/septic tank to avoid hazards of gases and ensure safety of life











Gas Monitor

Blower with Air Compressor

Safety Body Harness Airline

Airline Breathing Apparatus Breathing Apparatus

**Breathing Apparatus** 







Gas Mask

Safety Tripod Set

Nylon Rope Ladder

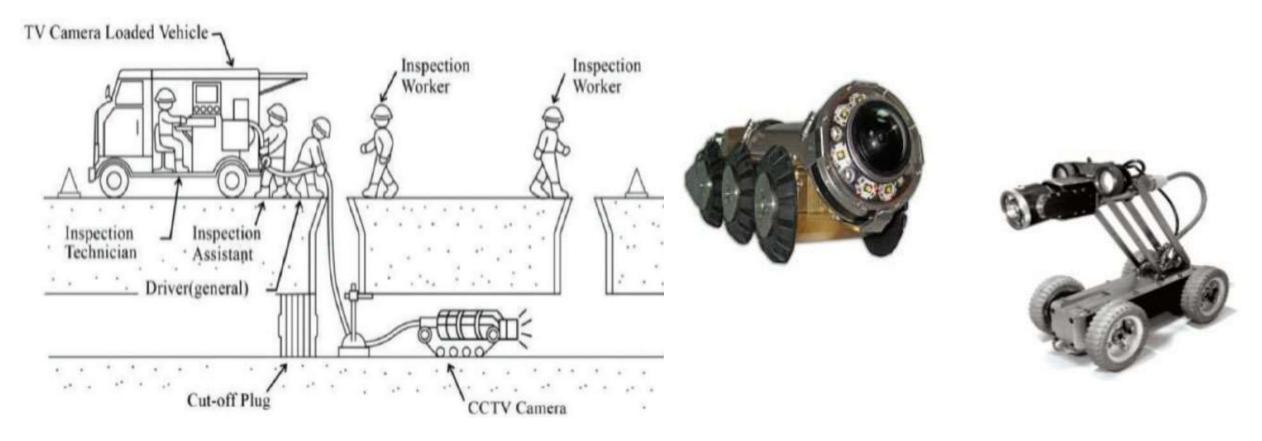
Full Body Wader Suit





#### Sewer Inspection Camera Apparatus

Used for inspection of sewer lines for assessing the condition of sewer and planning it cleaning.







### Hydro Jetting Machine

- Directs high velocities of water against pipe walls.
- Removes debris and grease build-up, clears blockages, and cuts roots within small diameter pipes.







#### Power Bucket Machine

Jaws of the power bucket machine open and scrape off the material and deposit it in the bucket. It Partially removes large deposits of silt, sand, gravel, and some types of solid waste









#### Hydraulic Sewer Root Cutter

Sewer Root Cutters quickly cuts and clear roots and debris from sewer lines. These cutters are worked back and forth in the pipe until the obstruction is cleared.









### Other Special Machine





#### **Bandicoot Robot**

# 5.9 Eco-System Parameters - 180 Marks

	Scheme of Marks	Max Marks
(a) N	lotifications	30
1.	Ban on Manual hazardous entry (without safety gear)	5
2.	User Charges for providing at least the O&M for sewerage and septic tank desludging Services	5
3.	Compulsory Registration by appropriate SRU of all Private Sanitation Services Providers* (whose equipment/ manpower is being engaged to make-up the requirement under norms by the ULB or Cluster)	
4.	Whether ULB has notified fines against persons / de-sludging operators dumping untreated faecal sludge in drains and / or open areas	5
5.	All Septic Tanks Constructed after 01 January 2021 are as per IS 2470 (Parts 1 & 2)	5
6.	Is there a designated STP/FSTP/area identified and notified for disposal of faecal sludge ?	5

### 5.9 Eco-System Parameters - 180 Marks

	Scheme of Marks	Max Marks
(b) I	Enforcement	80
1	Manual hazardous entry (without safety gear) banned in the city – Enforced 100%	16
2	More than 75% operational cost in providing sewerage and septic tank de-sludging services recovered from user charges – direct or as part of Utility bill.	16
3	Private Sanitation Services Providers are registered* (10 vehicles/ 20 Workers)	16
4	Fines being collected from persons dumping faecal sludge in drains/ open areas	16
5	Septic tank systems being construction as per provision of IS 2470	16
(c)	Whether Zero incident of Sanitation Related Fatality in the ULB during past 12 Calendar months (Yes/No)	20
(d)	Greater than 80% complaints registered through 14420 Helpline have been resolved satisfactorily (Pro-rata marks down to 50% of objective)	20
(e)	Whether >50% Septic tanks are geo-tagged for scheduled cleaning? (Prorata marks down to 50% of objective)	40

# 5.10 Citizen Empowerment Measures (IEC)- 80 Marks

	Scheme of Marking	Max Marks
(a)	IEC messages around <b>availability of 24X7 Helpline 14420</b> to help citizens in all queries/complaints around cleaning of septic tanks and sewer lines (machinehole)/ stormwater drains or any other services provided by the ULB. The helpline should also address Safaimitra's grievances	20
(b)	IEC messages around <b>scheduled cleaning</b> (once in every 3 years) of <b>septic tanks</b>	20
(C)	IEC messages around <b>penal actions</b> for non-compliance under 'The Prohibition of Employment as Manual Scavengers and their Rehabilitation Act (PEMSRA) 2013'	20
(d)	IEC messages around engagement of <b>ONLY empanelled operators</b> in all wards	20

# 100% Sanitation Vehicles (Municipal, Private enrolled and parastatal/ State Department to carry these IEC messages

### 5.11 Mechanical cleaning – Soft Measures (CB, Safety and Welfare)- 170 Marks

	Scheme of Marking	Marks
(a)	Personal Protection Equipment (PPE) released to 100% Sanitation Workers engaged in liquid waste management – including new uniform as advised by MoHUA,	20
(b)	Monthly recognition being given to best performing workers (Male and Female separately where > 10 work	20
(c)	Whether all Enumerated Skilled Sewer Entry Professionals are given minimum additional 10% monthly hazardous allowance with monthly salary or a lumpsum <b>Risk Grant</b> for each confined space entry.	20
(d)	All semi skilled sewermen and beldars (on municipal rolls) have been facilitated to link with at least three eligible government welfare schemes e.g. Ayushman Bharat, Life/Accident Insurance, Education, providing Ration Cards for subsidized food grain etc. (Additional: Quarterly health Check-up is mandatory)	20
(e)	All semi skilled sewermen and beldars (on municipal rolls) as well as registered erstwhile manual scavengers enumerated by MoSJE, have been provided with livelihood opportunities – e.g. employment as sewermen/ beldars, engagement as CT/PT caretakers or supported entrepreneurship model through access to subsidized loan (Loan Mela) and assured engagement of their equipment.	30
(f)	<ul> <li>Whether 30% of all Sewermen and Sanitary Beldars (In-house/Private Operator supplied workforce) have gone through a certified training on safety measures and legal norms, in past 12 Months, related to -</li> <li>Occupational Health and Safety</li> </ul>	36
	<ul> <li>Mechanized cleaning of septic tanks, sewer lines, stormwater drains and machine holes</li> <li>Prohibition of Employment as Manual Scavengers and their Rehabilitation Act, 2013.</li> <li>Record maintained for all trainings conducted and attended digitally linked with SBM Portal</li> </ul>	4
(g)	Digital record being maintained of all Sewermen and Sanitary Beldar including private engaged personnel – Name, Address, Contact Numbers, Gender, any special need etc.	20



# 6. Nudge indicators (805 marks, 14%)



8	Nudge elements	Marks (805)
6.1	1 year of RRR center operations	80
6.2	Waste to wonder park	100
6.3	Zero waste events	90
6.4	Atmanirbhar ward	60
6.5	Promoting youth participation - Swachh Tulip	75
6.6	Innovation & Best practices	75
6.7	NULM - SBMU convergence	125
6.8	Benefits extended to workers	130
6.9	Training/workshops/seminars/peer visits	70

6.1	1 year of RRR center operations	Maximum score: 80
S. No.	Indicator	Marks
1	Awareness in citizens about the RRR center in their ULB	20
2	Is there a regular collection mechanism for sourcing items in the RRR center	20
3	Does the RRR center have segregation mechanism for the items being collected	20
4	Does the RRR center have forward linkages established for disposal, reuse, recycling, repair of items collected	20

# **<u>6.1 Validation Methodology</u>**

- The complete address along with geolocation of the permanent RRR center to be uploaded on Swachhatam Portal.
- Direct observation of the RRR center in the ULB by the Assessor.
- Citizen validation by the Assessor about awareness regarding RRR centers.

6.2	Waste to Wonder Park: ULBs to develop 'waste to wonder' park and/o installation of 'waste to art' sculptures	r <mark>Marks</mark> 100
Schen	ne of Marking	Marks
At lea	st one park developed as 'Waste to Wonder' park or 'waste to art'	100
sculptures installed in at least one location within the ULB and geotagged picture		
uploa	ded on the Swachhatam Portal (IEC module)	







# **6.2 Validation Methodology**

- In ULBs/Wards/Areas where there is lack of space and/or prohibition orders for constructing a park cities can install sculptures from waste material at any location within the ULB
- Direct observation by the Assessor.
- The address along with geotagged picture of Waste to Wonder park or Waste to Wonder sculpture to be uploaded on Swachhatam Portal.

6.3

Zero Waste Events/Weddings/Social or Religious Functions : City/citizen is/are expected to manage at least ONE Zero Waste Functions in each month between April 2023-May 2024 with zero waste coming out of the Venue.

Marks 90

#### Note: All events should be conducted as per the SOP for zero waste event available on the Swachhatam Portal

Scheme of Marking	Marks	
At least one Government program conducted as zero waste event	20	0.0
At least one Social/Religious program conducted as zero waste event	20	ZERO WASTE
At least one Social Campaign conducted as zero waste event	20	EVENT
At least one awareness campaign regarding zero waste events in the ULB	30	
Note: Zero Waste Events/Functions claim to be document	ted with pi	ctures and other details to

justify zero waste event

\*Also applicable for functions held in premises owned by ULB's

Validation Methodology-Document validation by the Assessor





# 6.4 Atmanirbhar Ward

Atleast one Atmanirbhar Ward with Zero Collection of Wet Waste by the ULB – With the active role of RWA(s) and citizens, 100% Wet Waste is Processed within the Ward only (ULB may assist with creating processing facility within the ward).

Cities are expected to engage citizens and RWAs proactively so that wards become self-sustainable in terms of wet waste management. All awareness campaigns/meetings and pictures of wet waste management within the ward to be uploaded on Swachhatam portal and associated social media channel, Swachhatam Portal and Face Book page of the ULB by 31<sup>st</sup> March 2024. (City name and ULB Code mandatory for entries)



Atleast one Ward is an Atmanirbhar ward 60	0 marks
Mandatory conditions	
100% households segregate their Wet, Dry and Hazardous Waste	<u>!</u>
100% Wet waste is processed within the Ward or RWA(s) – which claimed/applicable	iever is
100% Dry Waste is sent to MRF/Processing Facilities OR recycled Ward/RWA(s)	within the
Zero Non-compliance to any of the above conditions	
<ol> <li>Note:</li> <li>List of awareness campaign, showing coverage and date of campaign to be uploa Swachhatam Portal and ULB's Facebook page</li> <li>Detail of RWAs/Ward Committee engaged in this exercise</li> <li>This list will also be used for on field validation 50% Observation and 50% Citizen</li> </ol>	

- 3. This list will also be used for on-field validation **50% Observation** and **50% Citizens**
- 4. Direct observation and random interaction with citizens will be conducted to ascertain the claim.
- \*Ward will cover all RWAs and other colonies where RWAs are not available

60

Marks

#### The Urban Learning Internship Programme

The youth (graduates and above by qualification) can be engaged as interns by the ULBs and the State departments for supporting implementation of campaigns, citizen centric behavior change and IEC initiatives, monitoring of sanitation and waste management facilities, grievance redressal, adoption of IT solutions or other fields as defined by the ULB, falling under the mandate of the Mission.

S. No.	Population category of ULB	Criteria
1	< 50K	At least 1 intern
2	50K – 1 lakh	At least 2 interns
3	1 lakh- 3 lakh	At least 3 interns
4	3 lakh-10 lakh	At least 5 interns
5	>10 lakh	At least 7 interns

# **Key definitions/notes**

- The Swachh TULIP initiative was launched by MoHUA in September 2022 as a key initiative for encouraging youth participation and human resource augmentation at the ULB level for programmatic interventions planned under SBM-U 2.0.
- The details on the program along with the key modalities for engaging students can be referred to using the Swachh TULIP guidelines.
- An internship will be considered valid and eligible for SS2024 assessment only if each intern is engaged for a period of minimum of 2 weeks (e.g.- for a campaign or IEC initiative). The interns can also be engaged for longer durations depending on the ULB's requirements.

# **6.5 Validation Methodology**

 Internship offer letter issued by the ULB and accepted by students on the AICTE internship portal before 31<sup>st</sup> March 2024.

# 6.6 'Innovation & Best Practices' by ULB

Quality of project submitted by the ULB under 'Innovation & Best Practices' among the areas – Solid/Liquid Waste Management, Behaviour Change, sustainable sanitation, Informal Workers or interventions contributing to proven improvement in air quality, water conservation, used-water treatment and its re-use or storm water management, efficient de-sludging/sewer cleaning operations etc.. All Innovations must be uploaded on Swachhatam portal by 31<sup>st</sup> December 2023.

Cities may also refer some of the following interventions. However, Innovation areas are not limited to following interventions only -	Scheme of Marking	Max. Marks
1. Care & Support System to families/individuals affected by Covid-19		
2. Sustainable Solutions		
3. Public Private Partnership	Implementation	20
4. Convergence across other flagship missions of the Government		
5. IEC & Behaviour Change	Novelty (Is your idea original or unique?)	10
6. Community Engagement		
7. Sale of by-products of processing	Scalability	10
8. Menstrual Waste Management	Ocalability	10
9. Robust faecal sludge management system	Financial Sustainability	15
10.User friendly Community and Public Toilets		
11.Gender-specific solutions – with focus on women and transgenders	Impact	20

#### Note:

- 1. All cities are requested to submit one such project under this indicator. Comprehensive documentation with pictures/video clips for your project or initative will make a stronger case for your city. Further such innovation/best practice to be promoted in the city to help city during on-field validation
- 2. Any initiative introduced under 3R and claimed under Indicator 1.6 (under Service Level Progress) or under Indicator No.4 (under Citizen's Engagement) 'Swachh Technology Challenge' will not be considered under 'Innovation & Best Practices'



6.7	SBM-U and NULM convergence	Maximum score: 125
S. No.	Indicator	Marks
1	No. of new SHGs formed in last 1 year in Sanitation & Waste Management. The SHGs should have received the revolving fund.	125

6.8	Benefits to workers		Maximum score: 130
	Benefits extended to sanitary workers and informal waste pickers.		
S. No.	Scheme of marking	Sanitary workers	Informal waste pickers
1	PPE kits given; old non-usable kit replaced	20	20
2	Linkages established with at least three eligible Government Schemes (linkage with Health scheme and Annual health Check-up is mandatory for Sanitary workers and with Health, Insurance & Education schemes for informal waste pickers)	20	20
3	Monthly recognition of best performing workers in each Ward	10	-
4	Complete details of all sanitary workers and informal waste pickers updated in Swachhatam Portal MIS	10	10
5	Identity Card issued to informal waste pickers	-	20

# **6.8 Validation Methodology**

 Based on details provided by the ULB in Swachhatam MIS, Sanitary workers and informal waste pickers are called to enquire about availability of PPE, recognition, integration with schemes, etc. for validation.

### **Key definitions/notes**

- Female sanitation workers to be linked to schemes which specifically focus on women's welfare. Suggested themes that must be focused on include women's health such as Janani Shishu Suraksha Karyakaram (JSSK) focusing on the health of pregnant women and newborns and financial empowerment such as the Rashtriya Mahila Kosh. Any other state identified or sponsored schemes that focus on women's welfare may be considered for this inclusion.
- Schemes for the third gender (such as Garima Greh (in Gujarat), Sweekruti Scheme by Odisha govt) may also be considered as part of this indicators.

# **Key definitions/notes**

- For monthly recognition of best performing workers, one Male and one Female worker to be recognized in each Ward.
- Provision of personal protection equipment (PPE) including new uniform , fluorescent jacket, hand gloves, raincoats, appropriate footwear and masks, to all workers handling solid waste. <u>New pair of gloves</u> to be given once old pairs are unusable.
- SWM Rules 2016 mandates provision of Personal Protective Equipment(PPE) to all workers involved in handling solid waste (engaged under Jaagirdari, SHG, NGO, private Agency, regular/casual workers etc.).
- Wrong/no contact details of the worker would lead to non-compliance/non-performance.
- Informal workers to be integrated with private contractors working with ULB, entrepreneurship opportunities either through convergence or providing soft loans through NSKFDC or under any other scheme.
- Name of each scheme linkage facilitated by the ULB for each individual needs to be provided in the MIS portal.

6.9	Training/workshops/seminars/peer visits conducted by ULBs	Maximum score: 70
S. No.	Indicator	Marks

1	Training of Sanitary workers conducted by ULB on subject related to their area of work	30
2	Workshops and/or Seminar conducted by ULB on the subject of Solid Waste Management, Used Water Management, Safaimitra Suraksha, Legacy waste remediation and other areas related to sanitation and waste management.	30
3	Peer visit conducted by ULB to learn from other cities in areas of sanitation and waste management.	20



# **Evaluation parameters**



### **SS-2024 Total Marks 9,500**









7	Jan andolan	Marks (2500)
7.1	GFC Star rating	1375
7.2	ODF, ODF+, ODF++, Water+	1125

### CERTIFICATION: 2,500 / 9,500 Marks

_	

**7.1 Certified GFC Star Rating Status** (as on 31.03.2024)

Scheme of Ranking		Marks
7 Star City (Water+ mandatory	)Certified	1,375
<b>5 Star City</b> (ODF++ mandatory)	Certified	1,175
<b>3 Star City</b> (ODF+ mandatory)	Certified	725
<b>1 Star City</b> (ODF mandatory)	Certified	525

7.	<b>7.2 Certified ODF Status</b> (as on 31.03.2024)		
Scheme of R	anking	Marks	
Water+ City	Certified	1,125	
ODF++ City	Certified	725	
ODF+ City	Certified	525	
<b>ODF</b> City	Certified	325	

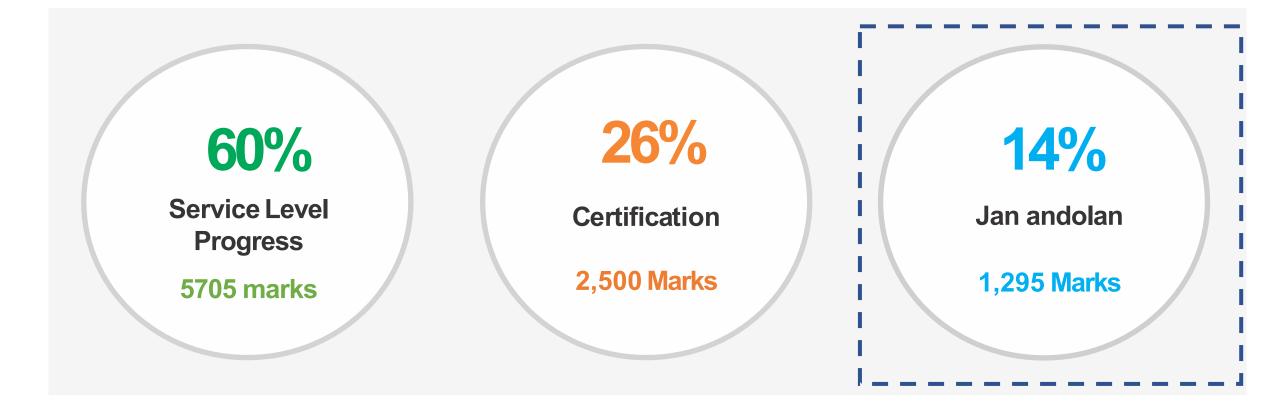
Note: All cities, with valid certificate, will be eligible for marks.



# **Evaluation parameters**



### **SS-2024 Total Marks 9,500**





# 8. Jan andolan (1295 marks, 14%)



8	Jan andolan	Marks (1295)
8.1	Citizen Feedback	600
8.2	Engagement of Local Brand Ambassadors & recognition of Swachhata champions	55
8.3	Participation of ULBs in campaigns driven by MoHUA	100
8.4	Single use plastic clean up drives conducted in the city and water bodies	50
8.5	Onsite wet waste processing by non-Bulk Waste Generators	70
8.6	Grievance Redressal through Swachhata App/Local App	100
8.7	Swachh ward ranking	320

#### 8.1 CITIZEN'S FEEDBACK – 600/2,170 Marks

Citizen's Feedback will be collected from 1<sup>st</sup> October 2023 to 31<sup>st</sup> March 2024

# **One Citizen One Feedback**

#### **5 Channels to Collect Citizens Feedback**

Vote for your city App

Vote for your city web portal

MyGov

QR code based

Swachhata App











# Citizen Feedback



S. No.	Questions
1	Is the waste collected daily from your household?
2	Do you segregate waste (Wet & Dry) separately in your household?
3	Are the drains or nallahs in your neighbourhood visibly clean?
4	Are you aware of the RRR (Reduce, Reuse and Recycle) Center in your city?
5	Have you recently used a Community/ Public Toilet (CT/PT) in your city?
6	Are the Community/ Public Toilets in the city clean & well maintained?
7	Are you aware that you can find the nearest Community/ Public Toilet (CT/PT) on digital maps?
8	How will you rate the overall cleanliness of your neighbourhood?
9	How will you rate the overall cleanliness of your city?

# 8.2 A - Engagement of Local 'Brand Ambassador'

Marks

30

Engagement of Local 'Brand Ambassador' – Whether ULB has identified and made city-based artist/doctor/teacher/ religious leader/ sportsperson or any influential person as one of their Brand Ambassadors for SS-2024?

Cities are expected to identify and make local influential citizens from different background as their Brand Ambassadors – including transgenders by 31<sup>st</sup> March 2024.



#### Note:

- Detail of brand ambassador(s) selected to be maintained and given. 1.
- Brand Ambassador's work will be validated from citizens on field. 2.

# 8.2 B – Recognition to Swachhata Champions

Identification and recognition of 'Swachhata Champions' – Man\* and Woman\* driving 'Swachh Change' in the ULB – to be identified among citizens, citizen groups, ward councilors, CSR, NGOs, SHGs etc. by 31<sup>st</sup> March 2024 (To be uploaded on Swachhatam Portal and Social Media page of the ULB. (City name and ULB Code mandatory for entries). Recognition will only be given for the performance between 1<sup>st</sup> April 2023 to 31<sup>st</sup> March 2024.





Scheme of Marking	Marks
Yes minimum <b>3 men</b> and <b>3 women</b> recognized	25
Yes minimum <b>2 men</b> and <b>2 women</b> recognized	20
Yes minimum <b>1 man</b> and <b>1 woman</b> recognized	15

Marks

25

Transgenders may also be considered

Note:

- 1. List of people and contact details with photos and a brief note (max 50 words) describing the work done to be uploaded on the Swachhatam Portal and ULB's Social Media page
- 2. These entries will also be used for on-call validation. On the basis of contact details these people will be called to understand whether the details provided is matching.

## **8.3 Participation of ULBs in MoHUA campaigns**

Marks 200

ltem	Marks
Participated in all campaigns	200
Participated in any 80% of campaigns	175
Participated in any 60% of campaigns	150
Participated in any 40% of campaign	100
Participated in any 20% of campaign	50
Did not participate in any campaign	0

### 8.4 Drives conducted by cities on SUP clean up

ltem	Marks
Single use plastic clean up drives conducted in the city and water bodies	50

Marks

50

#### 8.5 On-site wet waste processing by non-bulk waste generators -

Awareness generation by the ULBs about on-site wet waste processing (composting/biomethanation). This may include individual homes (not part of RWAs), commercial and other waste generators.

IEC campaign supported by proper handholding will help citizens to opt for on-site processing, thus taking ownership of their wet waste.



Community Composting done by groups of households at common facility shall also be considered as onsite wet waste processing along with home composting.

### Proposed Advisory for technical support by the ULB for on-site waste processing, covers -

- Creation of ward-level whatsapp group one active ULB staff should be part of this group to address the concerns, resolve issue, share his/her schedule of visits etc.
- Details of residents practicing on-site processing
- List of all facilities provided by the ULB
- At least once-in-a-month visit report by ULB staff
- To ensure suitable mechanism for provision of bio-culture/dry leaves/coco pit and other necessary equipment to facilitate home composting
- Provide composters on payment basis or set-up mart for home composting or any other

Scheme of Marking	Marks	
Awareness campaign conducted	70	



Marks

70

## 8.6 Grievance redressal by Swachhata App/Local App

What percentage of **complaints** are **resolved** within **SLA** (Service Level Agreement) time frame

#### Scheme of Scoring

Maximum score: 100

Percentage as calculated by the formula below will be applied on 'Maximum score' which will become the score for that month.

Final Score of this indicator for SS-2024 will be the average of every month score

#### Methodology: Resolution Rate

Formula would be:

 $Resolution Rate = \frac{(Number of Complaints Resolved - Reopened Complaints - 2 x Fake Resolutions)}{Total Complaints in the city} X 100$ 

**Note:** The formula would be applicable only if a city has received a number of complaints equal to 0.05% of the population in that month.

\* Final Score of this indicator for Swachh Survekshan 2024 will be the average of every month score from 1<sup>st</sup> April 2023 till 31<sup>st</sup> March 2024

### **8.7 Swachh Ward ranking**

Whether SWACHH WARD ranking conducted MONTHLY – covering all hotels, schools, hospitals (Healthcare facility), RWAs/Mohallas, Government offices and market association etc. within the jurisdiction of each ward – results to be uploaded on Swachhatam Portal and social media page of the ULB and Facebook page of the ULB by **31<sup>st</sup> March 2024**. (City name and ULB Code mandatory for entries). SOP for conducting SWACHH WARD ranking will be shared.

Mayor/Chairman of the City to be engaged in monitoring the Swachh Ward evaluation process. and handing over awards to Wards in different Award categories. Please refer the Swachh Ward Ranking SOP designed by MoHUA (annexed)

Mo Ward Swachh Ward		
Swachh Survekshan 2021 & And	Scheme of Marking	Marks
Be The Part of Brahmapur SwarchbataBanking	Swachh Ward Ranking conducted for each month (between April 2023 to March 2024)	320
नगर विकास नमें ने स्वयत वर्ड प्रतिस्पर्ध को प्रेषण थी, अटल के जन्मदिन पर पुस्तकूत सेने विजेत शहरों को साफ रखने के लिए स्वच्छ वाई प्रतिस्पर्धा कि अपने प्रायं के प्राय		
Construction       Construction <td< td=""><td><ul> <li>Note:</li> <li>1. List of top-3 wards to be uploaded on SBM portal, Swachhatam Portal and ULBs Face photographs of the award ceremony to also be uploaded.</li> </ul></td><td>book page,</td></td<>	<ul> <li>Note:</li> <li>1. List of top-3 wards to be uploaded on SBM portal, Swachhatam Portal and ULBs Face photographs of the award ceremony to also be uploaded.</li> </ul>	book page,



Improved Robustness of Assessment



### Independent Validation Matrix



### **Sampling Criteria**

#### Independent Validation Matrix: Population wise respondents

Assessment Area	Population						
ASSESSITETIL ALEA	<50 K	50 K - 1 Lakh	1-3 Lakh	3-10 Lakh	>10 Lakh		
Sample respondent count (On-Call for Ph-1 & 2)	200	200	400	800	800		
Sample respondent count (On-Field for Ph-3 & Ph-4)	200	200	400	800	800		

Independent Validation – Impact on 'Service Level Progress/Citizen's Voice' Marks claimed

Step-1: Adjusted Marks - % of samples failed will lead to same % of marks deducted from the marks claimed under 'Service Level Progress'
 Step-2: Negative Marking - On account of failure of samples from 20% onwards, further negative marking will be applied as per the following table, to calculate 'Final Marks'

Sample Failure (%)	• •	Example - presenting 3 Scenarios:							
	Marks claimed, to be deducted from 'Adjusted Marks'	Indicator No.	Total Marks	Marks Claimed	% of samples		Adjusted Marks (after adjuisting	U U	Final Marks (after adjusting
<20%	0%				failed	per Step-1	Step-1)	per Step-2	
20% - 30%	5%					- her ereb -		ро. отор –	
31% - 40%	10%		100	90	15%	14	77	0	77
41% - 50%	20%	1.1	100	90	30%	27	63	3	60
51% - 60%	30%		100	90	55%	50	41	12	28
61% - 70%	40%	Note: (a) 40% of the wards for on-call validation and 100% for on-field validation will be							
71% - 80%	50%	covered (where progress claimed) under citizens validation.							
81% - 90%	60%	(b) For segregated Door to door collection indicator, negative marking will be from 10%,							
91% - 100%	70%	20%,25%	20%,25%, 30%, 40%, 50%, 60%, 70%, 80% sample failure (%)						



### **SLP scoring methodology**



Each indicator of the Service Level Progress is cross validated with the data retrieved from a combination of all or few of the following :

- Direct Observation/On Field Assessment
- Citizen Validation in field
- On Call Citizen Validation
- Data from Swachhatam Portal

Incorrect claims by ULB(s) in the SLP will invoke negative marking through **Independent** Validation Matrix.

#### **Points to Remember**

- ULBs are advised to update their MIS/City Profile on the basis of electoral wards only administrative wards will not be considered. In all such cases, where electoral wards are not in place, administrative wards will be considered upon approval by MoHUA
- A declaration (section wise) from the Executive Officers confirming the monthly progress 'claimed' will be considered as a documentary support for first two phases for ULBs with >1 L population.
- The declaration from Administrator will be included if ULB has been dissolved and Administrator has been appointed by the State (wherever applicable).
- Commercial area in residential areas under 'Mixed-land Use'
  - Commercial area is real estate intended for use by for-profit businesses, such as office complexes, shopping malls, service stations and restaurants.
  - Please note, number of shops (floor wise or in a row and either side or only one side of the road), as per following criteria, in residential area shall be qualified as commercial area

ULB's Population Category	Up to 25K	Between 25K - 50K	Between 50K - 1 Lakh	Between 1 Lakh – 3 Lakh	Above 3 Lakh
Number of Shops	10	20	50	75	100

## Assessment of Ganga Towns

....additional assessment of 'Ganga Towns' for a separate evaluation of their performance.

## **SURVEY METHODOLOGY**

- An inspection of 97 Ganga towns will be done to evaluate:
  - Performance on sanitation and solid waste management parameters
- **Direct observation method** is conducted by assessors.
  - The assessors will visit all the ghats
  - **Observe/look** at different areas on the ghats
  - Collect evidences such as photographs and videos
- The entire survey will be conducted using a **mobile phone application**
- The final scores and ranking will be calculated based on the scoring of Ganga Towns (ULB's score in SS 2024) and the Ganga Ghats.

#### Indicators for Direct Observation : Ganga Ghats


Assessment Area	Scheme of Marking	Marks	Assessment Area Scheme of Ma	rking Marks
	0 spot	10	Availability of twin litter Bins (in 100% Ghats/Rive	erbanks 10
No. of Open dumpsites at	1-3 spots	6	every 50 meters) at each 75% - 99% Gl	hats 6
each Ghat or on the riverbank	4-10 spots	3	ghat/Riverbanks accessible to 50% - 74% G	hats 3
	>10 spots	0	citizens <50% Ghats/Rive	erbanks 0
2 Assessment Area	Scheme of Marking	Marks		
		10	Assessment Area Scheme of Mar	
No. of Garbage Vulnerable	0 spot		Sweeping & Cleaning 100% Ghats/Rive	
<b>Points</b> (GVPs) at each Ghat or	1-3 spots	6	arrangements – at least once a 75% - 99% Gh	ats 6
on the riverbank	4-10 spots	3	day sweeping/cleaning around all 50% - 74% Gh	nats 3
	>10 spots	0	Ghats/Riverbanks <50% Ghats/Rive	rbanks 0
3 Assessment Area	Schome of Marking	Marks	Assessment Area Scheme of Marking	Marks
Assessment Area	Scheme of Marking		Assessment Area Scheme of Marking	
<b>No Solid Waste floating</b> on the		10	Availability of Screens at Yes, Screens available	10
river (passing through ULB's	1-3 location(s)	6	the discharge point of	
jurisdiction)	4-10 locations	3		0
	>10 locations	0	Nallahs near the Ghat No, Screen not available	
4 Assessment Area	Scheme of Marking	Marks	Assessment Area Scheme of Marking	Marks
	Yes	10	Cleaning & removal of All nallah screens clea	
Availability of Anti-Littering	100	10	Cleaning & removal of All nallah screens cleaning & removal of All nallah scre	an 10
messages at each Ghat			Screens	
around Ghats/Riverbanks	No	0	(excl. those in STPs) Nallah screens found cho	oked 0
accessible to citizens				

### **KEY TERMINOLOGIES**

- GHAT refers to a series of steps leading down to a body of water, particularly a river
- **BANK** riverbank is the land along the edge of a river
- GVPs Garbage Vulnerable Points are those areas where the garbage gets piled up because of the constant dropping of garbage by the local residents, travellers, or passerby, or these spots must have had dustbins earlier
- SCREENS are used at the drains to stop the solid waste (plastic/clothes/trash/suspended matter etc.) from entering river water



#### Is there any open dumpsite near the ghat(s) or on the riverbank

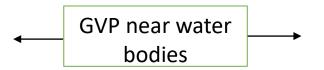


#### Is there any open dumpsite near the ghat(s) or on the riverbank



#### Is there any garbage vulnerable points near the ghat(s) or on the riverbank







# Is there any solid waste floating on the river Ganga (passing through ULB's jurisdiction)







# Are there any anti-littering messages around the ghat(s)/riverbanks accessible to the citizens




# Is there availability of twin litter bins in every 50 meters around ghat(s)/riverbanks?







#### Is the twin litter bin accessible to citizens?







### Are there nallahs at the ghat?









### Is one or more nallahs discharging waste without screens?





#### Is one or more nallah screens clean?



#### Is one or more nallah screens choked?









## SWACHH SURVEKSHAN

#Mera Shahar, Meri Pehchan 2024

### **All the Best!**