

8th edition of world's largest urban cleanliness survey



Year	Theme	No. of cities
2023	Waste to Wealth	4800+
2022	People first	4354
2021	Integrated approach	4320
2020	Institutionalizing Swachhata	4242
2019	Sustaining Swachhata	4237
2018	Measuring outcomes	4203
2017	Measuring output	434
2016	Measuring physical progress	73



SS 2023 field assessment



4800+ cities, 46 indicators, 3000 assessors

TOOL

Uniquely designed digital survey to assess more than just city sanitation

THEME Waste to Wealth

WEIGHTAGE

Source segregation, door-to-door collection, solid waste processing

KEY FOCUS

Legacy dumpsite remediation, plastic waste management, SafaiMitra Suraksha

CITIZEN ENGAGEMENT

Approx 10 Crore citizens' feedback to be captured



Evaluation parameters



SS-2023 Total Marks - 9,500





Sub parameters



Service Level Progress

Component	Marks	%
Processing & disposal	1,910	20%
Segregated collection & visible cleanliness	1,600	17%
UWM & Safaimitra Suraksha	1,320	14%

Certification

Sub parameter	Marks	%
Garbage Free Cities	1,375	14%
ODF/ODF+/ODF++/Water+	1,125	12%

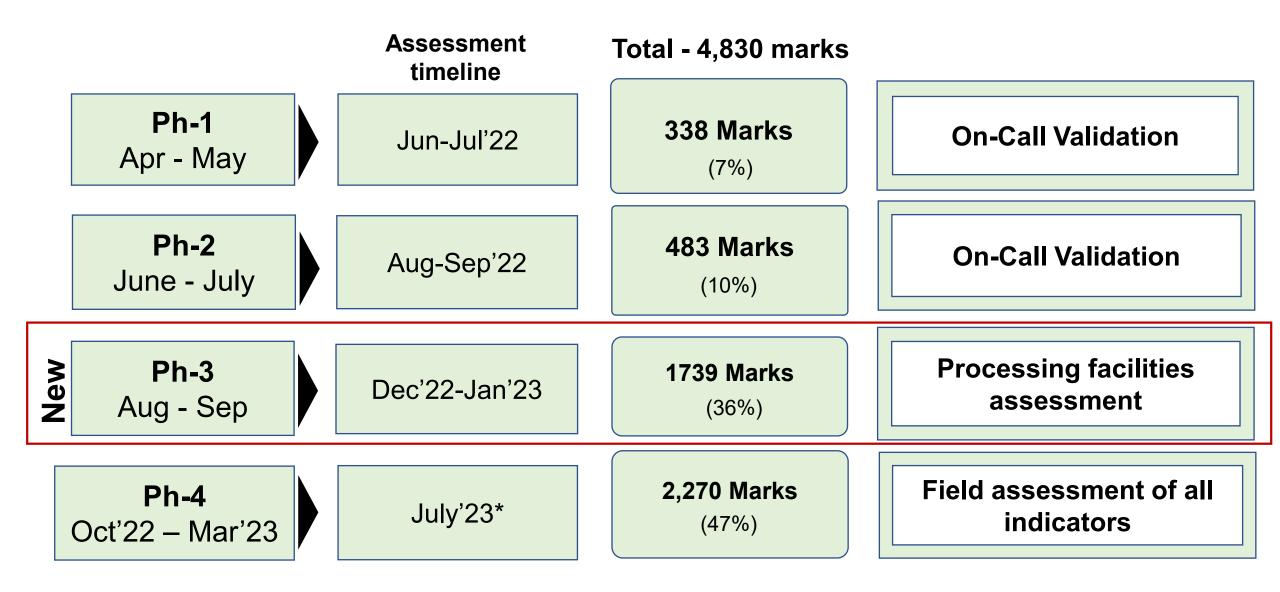
Citizen Voice

Component	Marks	%
Citizen engagement	1,270	13%
Citizen feedback, grievance redressal	700	7%
Innovation & best practices	200	2%



4 phased assessment







Key amendments in the toolkit



Separate assessment of 'door-to-door collection' and 'source segregation'.

2

'C&D waste management' to be assessed for all ULBs.

'C&D waste processing' to be assessed for NCAP ULBs.



Waste processing assessment made similar to GFC Star Rating

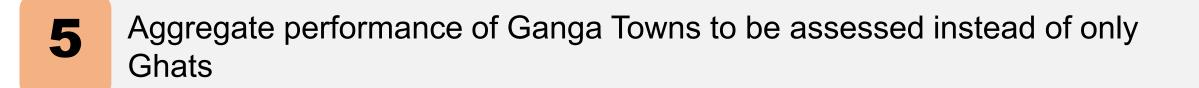


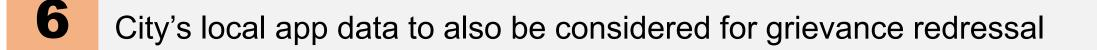
2X increase in marks for 'Safaimitra Suraksha'

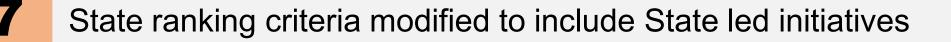


Key amendments in the toolkit











Reduction in no. of documents



	SS2022				SS2023		
Components	Declaration	Compulsory	Optional	Total	Declaration	Compulsory	Total
Segregated Collection (SLP)	10	11	3	24	1	1	2
Processing & Disposal (SLP)	13	32	5	50	1	0	1
UWM & Safaimitra Suraksha (SLP)	12	29	4	45	1	1	2
Citizen Engagement	12	11	1	24	1	0	1
Innovations & Best Practices	0	2	0	2	0	2	2
Grand Total	47	85	13	145	4	4	8



Citizen feedback



To commence from 1st July 2023





Quality Assurance



Measures taken by Assessment Agency Measures taken by MoHUA 1 **SPOCs for States/UTs** Training of on-field teams 2 No resident city assessors **SOP** for queries/complaints **GPS** monitoring of assessor 3 8 Surprise visits movements 2 levels of quality check of 4 Data sharing on Swachhatam evidences 5

Surprise visits by Core team

SS22 results dashboard in public domain: https://sbmurban.org/ss-2022-result-dashboard

महोत्सव







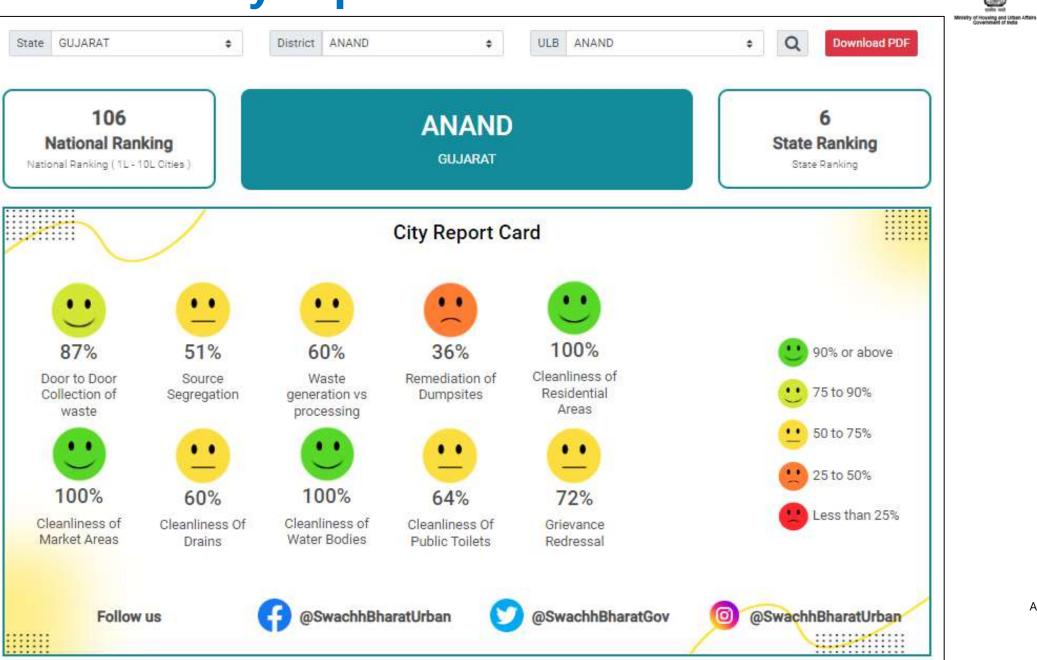
City Report Card - SS 2022

াৰ কৰম নাম্য

PDF

Adobe Acrobat

Document





MIS vs SS 2022





Available for each ULB and State level



SS 2022 – Door-to-Door collection



4,354 ULBs participated in SS 2022

%age door-to-door collection	No. of ULBs	States where > 50% ULBs have <10% door-to-door collection:
Upto 10%	438	 Nagaland
10% - 25%	214	 Manipur
25% - 50%	496	 Mizoram
50% - 75%	669	MeghalayaAssam
75% - 100%	2,537	 Assam Tripura
Total	4,354	 Kerala



SS 2022 – Source segregation



4,354 ULBs participated in SS 2022

%age source segregation of waste	No. of ULBs	States/UTs where > 50% of their ULBs have <10% segregation:
Upto 10%	752	 All NE States
10% - 25%	299	J&K
25% - 50%	575	 Kerala
50% - 75%	732	Ladakh
75% - 100%	1,996	
Total	4,354	



SS 2022 – Waste processing



4,354 ULBs participated in SS 2022

%age waste processing	No. of ULBs
Upto 10%	2,486
10% - 25%	169
25% - 50%	310
50% - 75%	471
75% - 100%	918
Total	4,354

States/UTs where > 80% of their ULBs have <10% processing:

- All NE States (except Assam)
- Uttarakhand
- Bihar
- Kerala
- Rajasthan
- Himachal Pradesh
- Goa
- Puducherry



SS 2023 Timelines



Activity	Timeline	
Assessor trainings	28 th June 2023	
Field work for Phase 4 of SS 2023	1 st July – 31 st July 2023	
Field work of Ganga Towns	1 st July – 15 th July 2023	
Citizen feedback	1 st July – 15 th August 2023	
Results finalization	August 2023	
Award ceremony	October 2023	



Ministry of Housing and Urban Affairs Government of India





Thank you





11

1

£3



11

£

SURVEKSHAN 2023

WASTE TO WEALTH

#MeraSheharMeriPehchaan